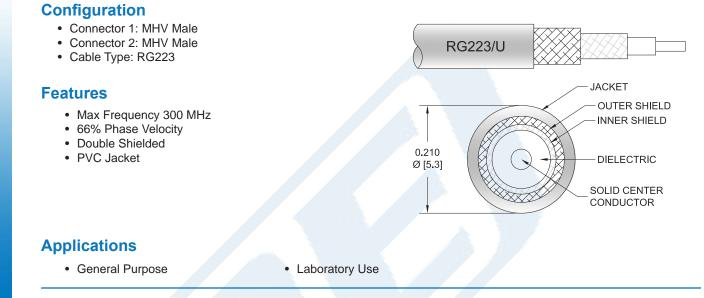




## MHV Male to MHV Male Cable 60 Inch Using RG223 Coax

# **RF Cable Assemblies Technical Data Sheet**

## PE3W08544-60



#### Description

Pasternack's PE3W08544-60 MHV male to MHV male 60 inch cable using RG223 coax is part of our full line of RF components available for same-day shipping. Pasternack's flexible RF cable assemblies are ideal for applications where tight bends and flexure are required. This Pasternack MHV to MHV cable assembly has a male to male gender configuration with 50 ohm flexible RG223 coax. The PE3W08544-60 MHV male to MHV male cable assembly operates to 300 MHz. The double shield-ing of this Pasternack cable assembly provides excellent shielding effectiveness.

Custom versions of most RF cable assemblies can be built and shipped same day. Custom cable assembly lengths can be obtained by specifying the desired length on the web site at time of order or by contacting a sales representative. Other available RF cable assembly value added services include connector orientation or clocking, heat shrink booting and custom labeling. RF testing can also be performed to document the electrical performance of your cable assembly.

Click the following link (or enter part number in "SEARCH" on website) to obtain additional part information including price, inventory and certifications: MHV Male to MHV Male Cable 60 Inch Using RG223 Coax PE3W08544-60

Pasternack Enterprises, Inc. • P.O. Box 16759, Irvine, CA 92623 **Phone:** (866) 727-8376 or (949) 261-1920 • **Fax:** (949) 261-7451 Sales@Pasternack.com • Techsupport@Pasternack.com

© 2019 Pasternack Enterprises All Rights Reserved





## MHV Male to MHV Male Cable 60 Inch Using RG223 Coax

## **RF Cable Assemblies Technical Data Sheet**

## PE3W08544-60

#### **Electrical Specifications**

Description	า	Minimu	um T	ypical	Maximum	Units
Frequency Range		DC			300	MHz
VSWR				14.	1.4:1	
Velocity of Propagation				66		%
Capacitance			30.	8 [101.05]		pF/ft [pF/m]
Operating Voltage (AC)					1,400	Vrms
Specifications by Fre	equency					
Description	F1	F2	F3	F4	F5	Units
Frequency	50	100	250	300		MHz
Insertion Loss (Max.)	0.26	0.31	0.46	0.51		dB

#### **Electrical Specification Notes:**

The Insertion Loss data above is based on the performance specifications of the coax cable and connectors used in this assembly. The Insertion Loss is estimated as 0.1 dB per MHV male connector.

#### **Mechanical Specifications**

Cable Assembly Length\* Diameter

#### Cable

Cable Type Impedance Inner Conductor Type Inner Conductor Material and Plating Dielectric Type Number of Shields Shield Layer 1 Shield Layer 2 Jacket Material Jacket Diameter

Repeated Minimum Bend Radius

60 in [152.4 cm] 0.57 in [14.48 mm]

RG223 50 Ohms Solid Copper, Silver PE 2 Silver Plated Copper Braid Silver Plated Copper Braid PVC, Black 0.209 in [5.31 mm]

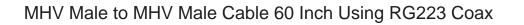
1 in [25.4 mm]

Click the following link (or enter part number in "SEARCH" on website) to obtain additional part information including price, inventory and certifications: MHV Male to MHV Male Cable 60 Inch Using RG223 Coax PE3W08544-60

Pasternack Enterprises, Inc. • P.O. Box 16759, Irvine, CA 92623 **Phone:** (866) 727-8376 or (949) 261-1920 • **Fax:** (949) 261-7451 Sales@Pasternack.com • Techsupport@Pasternack.com

© 2019 Pasternack Enterprises All Rights Reserved





# **RF** Cable Assemblies Technical Data Sheet

## PE3W08544-60

#### Connectors

Description	Connector 1	Connector 2	
Туре	MHV Male	MHV Male	
Specification	MIL-STD-348A	MIL-STD-348A	
Impedance	50 Ohms	50 Ohms	
Contact Material and Plating	Brass, Gold	Brass, Gold	
Contact Plating Specification	30 µin minimum	30 µin minimum	
Dielectric Type	PTFE	PTFE	
Outer Conductor Material and Plating	Brass, Nickel	Brass, Nickel	
Body Material and Plating	Brass, Nickel	Brass, Nickel	
Body Plating Specification	100 µin minimum	100 µin minimum	
Coupling Nut Material and Plating	Brass, Nickel	Brass, Nickel	
Coupling Nut Plating Specification	100 µin minimum	100 µin minimum	
Seal Gasket Material	Silicone	Silicone	

Environmental Specifications Temperature

Operating Range

-40 to +80 deg C

Compliance Certifications (see product page for current document)

Plotted and Other Data

Notes:

Click the following link (or enter part number in "SEARCH" on website) to obtain additional part information including price, inventory and certifications: MHV Male to MHV Male Cable 60 Inch Using RG223 Coax PE3W08544-60

Pasternack Enterprises, Inc. • P.O. Box 16759, Irvine, CA 92623 **Phone:** (866) 727-8376 or (949) 261-1920 • **Fax:** (949) 261-7451 Sales@Pasternack.com • Techsupport@Pasternack.com

© 2019 Pasternack Enterprises All Rights Reserved

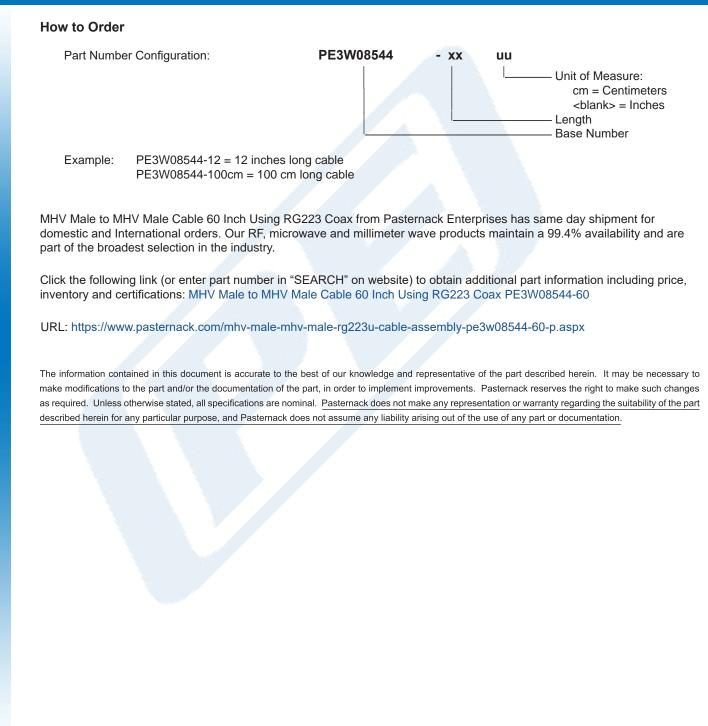




# MHV Male to MHV Male Cable 60 Inch Using RG223 Coax

# **RF Cable Assemblies Technical Data Sheet**

## PE3W08544-60



Pasternack Enterprises, Inc. • P.O. Box 16759, Irvine, CA 92623 **Phone:** (866) 727-8376 or (949) 261-1920 • **Fax:** (949) 261-7451 Sales@Pasternack.com • Techsupport@Pasternack.com

# PE3W08544-60 CAD Drawing MHV Male to MHV Male Cable 60 Inch Using RG223 Coax

