



### **RF Cable Assemblies Technical Data Sheet**

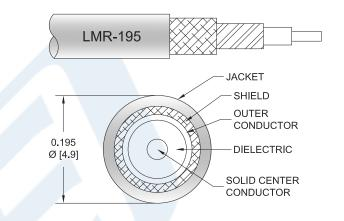
### PE3W02012-100CM

### Configuration

- · Connector 1: N Male
- Connector 2: N Female 4 Hole Flange
- Cable Type: LMR-195

### **Features**

- Max Frequency 4 GHz
- Shielding Effectivity > 90 dB
- 80% Phase Velocity
- · Double Shielded
- PE Jacket



### **Applications**

· General Purpose

· Laboratory Use

### **Description**

Pasternack's PE3W02012-100CM type N male to type N female 4 hole flange low loss 100 cm cable using LMR-195 coax is part of our full line of RF components available for same-day shipping. Pasternack's flexible RF cable assemblies are ideal for applications where tight bends and flexure are required. This Pasternack type N to type N cable assembly has a male to female gender configuration with 50 ohm flexible LMR-195 coax. The PE3W02012-100CM type N male to type N female cable assembly operates to 4 GHz. Our RF cable assembly with type N 4 hole flange interface allows designers to create external connections on their product enclosures, and can be used in a variety of other rack mount and panel mount applications. The double shielding of this Pasternack cable assembly provides excellent shielding effectiveness of better than 90 dB.

Custom versions of most RF cable assemblies can be built and shipped same day. Custom cable assembly lengths can be obtained by specifying the desired length on the web site at time of order or by contacting a sales representative. Other available RF cable assembly value added services include connector orientation or clocking, heat shrink booting and custom labeling. RF testing can also be performed to document the electrical performance of your cable assembly.

Click the following link (or enter part number in "SEARCH" on website) to obtain additional part information including price, inventory and certifications: N Male to N Female 4 Hole Flange Low Loss Cable 100 cm Length Using LMR-195 Coax PE3W02012-100CM

Pasternack Enterprises, Inc. • P.O. Box 16759, Irvine, CA 92623 **Phone:** (866) 727-8376 or (949) 261-1920 • **Fax:** (949) 261-7451

Sales@Pasternack.com • Techsupport@Pasternack.com





### RF Cable Assemblies Technical Data Sheet

# PE3W02012-100CM

### **Electrical Specifications**

Description	Minimum	Typical	Maximum	Units
Frequency Range	DC		4	GHz
VSWR		/ All	1.35:1	
Velocity of Propagation		80		%
RF Shielding	90			dB
Group Delay		1.27 [4.17]		ns/ft [ns/m]
Capacitance		25.4 [83.33]		pF/ft [pF/m]
Inductance		0.064 [0.21]		uH/ft [uH/m]
DC Resistance Inner Conductor		7.6 [24.93]		Ω/1000ft [Ω/Km]
DC Resistance Outer Conductor		4.9 [16.08]		Ω/1000ft [Ω/Km]
Jacket Spark			3,000	Vrms

### **Specifications by Frequency**

Description	F1	F2	F3	F4	F5	Units
Frequency	0.25	0.5	1	2.5	4	GHz
Insertion Loss (Max.)	0.36	0.47	0.58	0.8	0.96	dB

**Electrical Specification Notes:** 

The Insertion Loss data above is based on the performance specifications of the coax cable used in this assembly. The Insertion Loss includes an estimated insertion loss of 0.1 dB per connector.

# **Mechanical Specifications**

### Cable Assembly

 Length\*
 39.37 in [100 cm]

 Diameter
 1 in [25.4 mm]

#### Cable

Cable TypeLMR-195Impedance50 OhmsInner Conductor TypeSolidInner Conductor Material and PlatingCopperDielectric TypePE (F)Number of Shields2

Shield Layer 1 Aluminum Tape
Shield Layer 2 Tinned Copper Braid

Click the following link (or enter part number in "SEARCH" on website) to obtain additional part information including price, inventory and certifications: N Male to N Female 4 Hole Flange Low Loss Cable 100 cm Length Using LMR-195 Coax PE3W02012-100CM

Pasternack Enterprises, Inc. • P.O. Box 16759, Irvine, CA 92623 **Phone:** (866) 727-8376 or (949) 261-1920 • **Fax:** (949) 261-7451

Sales@Pasternack.com • Techsupport@Pasternack.com





# **RF Cable Assemblies Technical Data Sheet**

# PE3W02012-100CM

Jacket Material

PE, Black Jacket Diameter 0.195 in [4.95 mm]

One Time Minimum Bend Radius Repeated Minimum Bend Radius **Bending Moment** 

Flat Plate Crush Tensile Strength 0.5 in [12.7 mm] 2 in [50.8 mm] 0.2 lbs-ft [0.27 N-m] 15 lbs/in [0.27 Kg/mm] 40 lbs [18.14 Kg]

#### **Connectors**

Description	Connector 1	Connector 2	
Туре	N Male	N Female 4 Hole Flange	
Specification	MIL-STD-348	MIL-STD-348A	
Impedance	50 Ohms	50 Ohms	
Contact Material and Plating	Brass, Gold	Brass, Gold	
Contact Plating Specification	ASTM B488	30μ in. minimum	
Dielectric Type	Teflon	Teflon	
Body Material and Plating	Brass, Tri-Metal	Brass, Nickel	
Body Plating Specification		100μ in. minimum	
Coupling Nut Material and Plating	Brass, Tri-Metal		
Hex Size	13/16 Inch		

Mechanical Specification Notes:

Compliance Certifications (see product page for current document)

### **Plotted and Other Data**

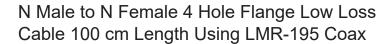
Notes:

Click the following link (or enter part number in "SEARCH" on website) to obtain additional part information including price, inventory and certifications: N Male to N Female 4 Hole Flange Low Loss Cable 100 cm Length Using LMR-195 Coax PE3W02012-100CM

Pasternack Enterprises, Inc. • P.O. Box 16759, Irvine, CA 92623 **Phone:** (866) 727-8376 or (949) 261-1920 • Fax: (949) 261-7451

<sup>\*</sup>All cable assemblies have a length tolerance of 1.5% or ± 3/8", whichever is greater.



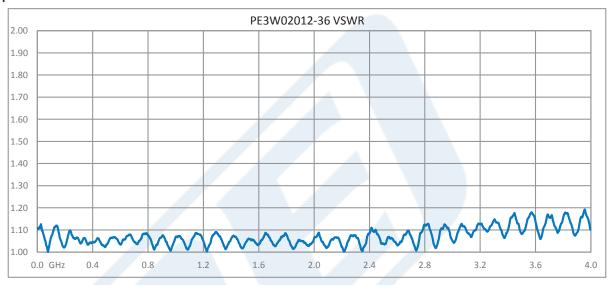




# **RF Cable Assemblies Technical Data Sheet**

# PE3W02012-100CM

### **Typical Performance Data**



Click the following link (or enter part number in "SEARCH" on website) to obtain additional part information including price, inventory and certifications: N Male to N Female 4 Hole Flange Low Loss Cable 100 cm Length Using LMR-195 Coax PE3W02012-100CM

Pasternack Enterprises, Inc. • P.O. Box 16759, Irvine, CA 92623 **Phone:** (866) 727-8376 or (949) 261-1920 • **Fax:** (949) 261-7451





### **RF Cable Assemblies Technical Data Sheet**

### PE3W02012-100CM

#### **How to Order**



Example: PE3W02012-12 = 12 inches long cable PE3W02012-100cm = 100 cm long cable

N Male to N Female 4 Hole Flange Low Loss Cable 100 cm Length Using LMR-195 Coax from Pasternack Enterprises has same day shipment for domestic and International orders. Our RF, microwave and millimeter wave products maintain a 99.4% availability and are part of the broadest selection in the industry.

Click the following link (or enter part number in "SEARCH" on website) to obtain additional part information including price, inventory and certifications: N Male to N Female 4 Hole Flange Low Loss Cable 100 cm Length Using LMR-195 Coax PE3W02012-100CM

URL: https://www.pasternack.com/n-male-n-female-lmr195-cable-assembly-pe3w02012-100cm-p.aspx

The information contained in this document is accurate to the best of our knowledge and representative of the part described herein. It may be necessary to make modifications to the part and/or the documentation of the part, in order to implement improvements. Pasternack reserves the right to make such changes as required. Unless otherwise stated, all specifications are nominal. Pasternack does not make any representation or warranty regarding the suitability of the part described herein for any particular purpose, and Pasternack does not assume any liability arising out of the use of any part or documentation.

Pasternack Enterprises, Inc. • P.O. Box 16759, Irvine, CA 92623 **Phone:** (866) 727-8376 or (949) 261-1920 • **Fax:** (949) 261-7451

PE3W02012-100CM CAD Drawing
N Male to N Female 4 Hole Flange Low Loss Cable 100 cm Length Using LMR-195 Coax

