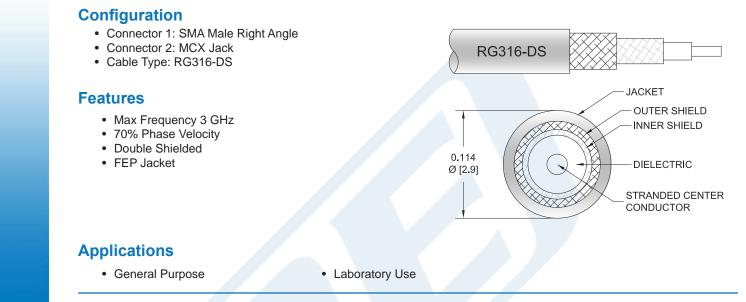




## **RF Cable Assemblies Technical Data Sheet**

### PE3W01114-50CM



#### Description

Pasternack's PE3W01114-50CM SMA male right angle to MCX jack 50 cm cable using RG316-DS coax is part of our full line of RF components available for same-day shipping. Pasternack's flexible RF cable assemblies are ideal for applications where tight bends and flexure are required. This Pasternack SMA to MCX cable assembly has a male to jack gender configuration with 50 ohm flexible RG316-DS coax. The PE3W01114-50CM SMA male to MCX jack cable assembly operates to 3 GHz. The right angle SMA interface on the RG316-DS cable allows for easier connections in tight spaces. The double shielding of this Pasternack cable assembly provides excellent shielding effectiveness.

Custom versions of most RF cable assemblies can be built and shipped same day. Custom cable assembly lengths can be obtained by specifying the desired length on the web site at time of order or by contacting a sales representative. Other available RF cable assembly value added services include connector orientation or clocking, heat shrink booting and custom labeling. RF testing can also be performed to document the electrical performance of your cable assembly.

#### **Electrical Specifications**

Description	Minimum	Typical	Maximum	Units
Frequency Range	DC		3	GHz
VSWR			1.4:1	
Velocity of Propagation		70		%
Capacitance		29.4 [96.46]		pF/ft [pF/m]

Click the following link (or enter part number in "SEARCH" on website) to obtain additional part information including price, inventory and certifications: SMA Male Right Angle to MCX Jack Cable 50 CM Length Using RG316-DS Coax PE3W01114-50CM

Pasternack Enterprises, Inc. • P.O. Box 16759, Irvine, CA 92623 **Phone:** (866) 727-8376 or (949) 261-1920 • **Fax:** (949) 261-7451 Sales@Pasternack.com • Techsupport@Pasternack.com



## **RF Cable Assemblies Technical Data Sheet**

# PE3W01114-50CM

#### **Specifications by Frequency**

Description	F1	F2	F3	F4	F5	Units
Frequency	0.1	0.25	0.5	1	3	GHz
Insertion Loss (Max.)	0.42	0.5	0.6	0.7	1	dB

**Electrical Specification Notes:** 

The Insertion Loss data above is based on the performance specifications of the coax cable used in this assembly. The Insertion Loss includes an estimated insertion loss of 0.1 dB per connector.

#### **Mechanical Specifications**

Cable Assembly Length\* Diameter

#### Cable

Cable Type Impedance Inner Conductor Type Inner Conductor Material and Plating Dielectric Type Number of Shields Shield Layer 1 Shield Layer 2 Jacket Material Jacket Diameter

One Time Minimum Bend Radius

19.69 in [500.13 mm] 0.61 in [15.49 mm]

RG316-DS 50 Ohms Stranded Copper Clad Steel, Silver PTFE 2 Silver Plated Copper Braid Silver Plated Copper Braid FEP, Tan 0.114 in [2.9 mm]

0.59 in [14.99 mm]

Click the following link (or enter part number in "SEARCH" on website) to obtain additional part information including price, inventory and certifications: SMA Male Right Angle to MCX Jack Cable 50 CM Length Using RG316-DS Coax PE3W01114-50CM

Pasternack Enterprises, Inc. • P.O. Box 16759, Irvine, CA 92623 Phone: (866) 727-8376 or (949) 261-1920 • Fax: (949) 261-7451

Sales@Pasternack.com • Techsupport@Pasternack.com



## **RF Cable Assemblies Technical Data Sheet**

## PE3W01114-50CM

RNAC

#### Connectors

Description	Connector 1	Connector 2 MCX Jack	
Туре	SMA Male Right Angle		
Specification	MIL-STD-348A		
Impedance	50 Ohms 50 Oh		
Contact Material and Plating	Brass, Gold		
Contact Plating Specification	50µ in. minimum		
Dielectric Type	Teflon		
Body Material and Plating	Brass, Nickel	Brass, Nickel	
Body Plating Specification	100µ in. minimum		
Coupling Nut Material and Plating	Brass, Nickel		
Coupling Nut Plating Specification	100µ in. minimum		
Hex Size	5/16 in		
Torque	5 in-lbs [0.57 Nm]		

Mechanical Specification Notes:

\*All cable assemblies have a length tolerance of 1.5% or ± 3/8", whichever is greater.

Compliance Certifications (see product page for current document)

#### **Plotted and Other Data**

Notes:

Click the following link (or enter part number in "SEARCH" on website) to obtain additional part information including price, inventory and certifications: SMA Male Right Angle to MCX Jack Cable 50 CM Length Using RG316-DS Coax PE3W01114-50CM

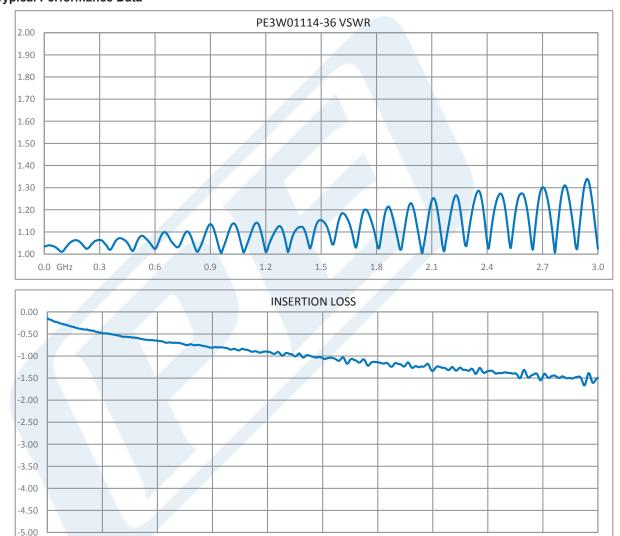
Pasternack Enterprises, Inc. • P.O. Box 16759, Irvine, CA 92623 **Phone:** (866) 727-8376 or (949) 261-1920 • **Fax:** (949) 261-7451 Sales@Pasternack.com • Techsupport@Pasternack.com



## **RF Cable Assemblies Technical Data Sheet**



PE3W01114-50CM



### Typical Performance Data

Click the following link (or enter part number in "SEARCH" on website) to obtain additional part information including price, inventory and certifications: SMA Male Right Angle to MCX Jack Cable 50 CM Length Using RG316-DS Coax PE3W01114-50CM

1.5

1.8

2.1

2.4

2.7

3.0

Pasternack Enterprises, Inc. • P.O. Box 16759, Irvine, CA 92623 **Phone:** (866) 727-8376 or (949) 261-1920 • **Fax:** (949) 261-7451 Sales@Pasternack.com • Techsupport@Pasternack.com

0.0 GHz

0.3

0.6

0.9

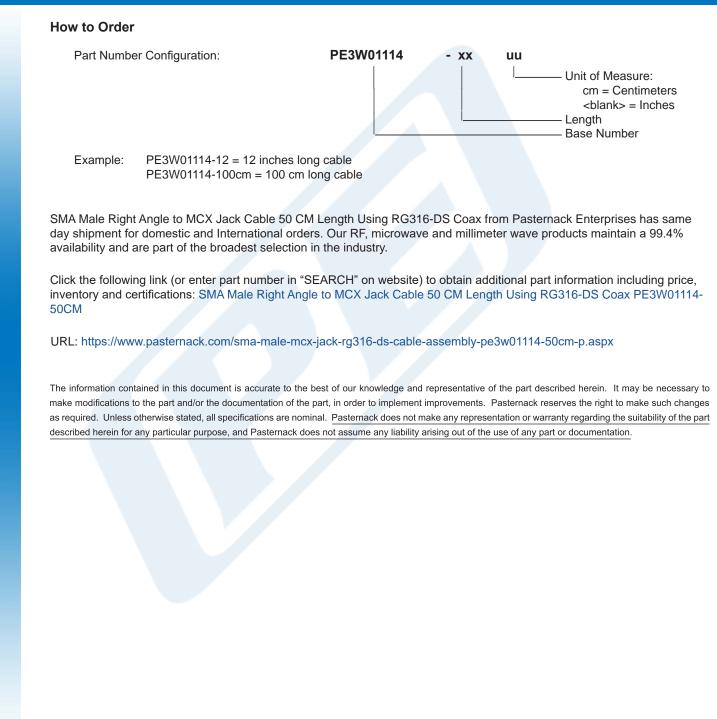
1.2





## **RF** Cable Assemblies Technical Data Sheet

## PE3W01114-50CM



Pasternack Enterprises, Inc. • P.O. Box 16759, Irvine, CA 92623 **Phone:** (866) 727-8376 or (949) 261-1920 • **Fax:** (949) 261-7451 Sales@Pasternack.com • Techsupport@Pasternack.com

PE3W01114-50CM CAD Drawing SMA Male Right Angle to MCX Jack Cable 50 CM Length Using RG316-DS Coax

