



RF Cable Assemblies Technical Data Sheet

PE3W01114-24

Configuration

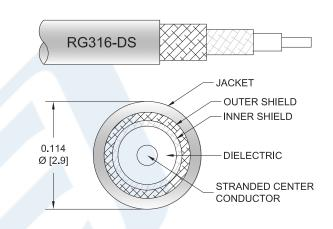
• Connector 1: SMA Male Right Angle

Connector 2: MCX Jack

• Cable Type: RG316-DS

Features

- Max Frequency 3 GHz
- 70% Phase Velocity
- · Double Shielded
- FEP Jacket



Applications

· General Purpose

· Laboratory Use

Description

Pasternack's PE3W01114-24 SMA male right angle to MCX jack 24 inch cable using RG316-DS coax is part of our full line of RF components available for same-day shipping. Pasternack's flexible RF cable assemblies are ideal for applications where tight bends and flexure are required. This Pasternack SMA to MCX cable assembly has a male to jack gender configuration with 50 ohm flexible RG316-DS coax. The PE3W01114-24 SMA male to MCX jack cable assembly operates to 3 GHz. The right angle SMA interface on the RG316-DS cable allows for easier connections in tight spaces. The double shielding of this Pasternack cable assembly provides excellent shielding effectiveness.

Custom versions of most RF cable assemblies can be built and shipped same day. Custom cable assembly lengths can be obtained by specifying the desired length on the web site at time of order or by contacting a sales representative. Other available RF cable assembly value added services include connector orientation or clocking, heat shrink booting and custom labeling. RF testing can also be performed to document the electrical performance of your cable assembly.

Electrical Specifications

Description	Minimum	Typical	Maximum	Units
Frequency Range	DC		3	GHz
VSWR			1.4:1	
Velocity of Propagation		70		%
Capacitance		29.4 [96.46]		pF/ft [pF/m]

Click the following link (or enter part number in "SEARCH" on website) to obtain additional part information including price, inventory and certifications: SMA Male Right Angle to MCX Jack Cable 24 Inch Length Using RG316-DS Coax PE3W01114-24

Pasternack Enterprises, Inc. • P.O. Box 16759, Irvine, CA 92623 **Phone:** (866) 727-8376 or (949) 261-1920 • **Fax:** (949) 261-7451

Sales@Pasternack.com • Techsupport@Pasternack.com





RF Cable Assemblies Technical Data Sheet

PE3W01114-24

Specifications by Frequency

Description	F1	F2	F3	F4	F5	Units
Frequency	0.1	0.25	0.5	1	3	GHz
Insertion Loss (Max.)	0.46	0.56	0.68	0.82	1.22	dB

Electrical Specification Notes:

The Insertion Loss data above is based on the performance specifications of the coax cable used in this assembly. The Insertion Loss includes an estimated insertion loss of 0.1 dB per connector.

Mechanical Specifications

Cable Assembly

Length* 24 in [609.6 mm]
Diameter 0.61 in [15.49 mm]

Cable

Cable TypeRG316-DSImpedance50 OhmsInner Conductor TypeStranded

Inner Conductor Material and Plating Copper Clad Steel, Silver

Dielectric Type PTFE
Number of Shields 2
Shield Layer 1 Silver Plated Copper Braid

Shield Layer 2 Silver Plated Copper Braid FEP, Tan

Jacket Diameter 0.114 in [2.9 mm]

One Time Minimum Bend Radius 0.59 in [14.99 mm]

Click the following link (or enter part number in "SEARCH" on website) to obtain additional part information including price, inventory and certifications: SMA Male Right Angle to MCX Jack Cable 24 Inch Length Using RG316-DS Coax PE3W01114-24

Pasternack Enterprises, Inc. • P.O. Box 16759, Irvine, CA 92623 **Phone:** (866) 727-8376 or (949) 261-1920 • **Fax:** (949) 261-7451

Sales@Pasternack.com • Techsupport@Pasternack.com





RF Cable Assemblies Technical Data Sheet

PE3W01114-24

Connectors

Description	Connector 1	Connector		
Туре	SMA Male Right Angle	MCX Jack		
Specification	MIL-STD-348A			
Impedance	50 Ohms	50 Ohms		
Contact Material and Plating	Brass, Gold			
Contact Plating Specification	50μ in. minimum			
Dielectric Type	Teflon			
Body Material and Plating	Brass, Nickel	Brass, Nickel		
Body Plating Specification	100μ in. minimum			
Coupling Nut Material and Plating	Brass, Nickel	10		
Coupling Nut Plating Specification	100μ in. minimum			
Hex Size	5/16 in			
Torque	5 in-lbs [0.57 Nm]			

Mechanical Specification Notes:

Compliance Certifications (see product page for current document)

Plotted and Other Data

Notes:

Click the following link (or enter part number in "SEARCH" on website) to obtain additional part information including price, inventory and certifications: SMA Male Right Angle to MCX Jack Cable 24 Inch Length Using RG316-DS Coax PE3W01114-24

^{*}All cable assemblies have a length tolerance of 1.5% or ± 3/8", whichever is greater.

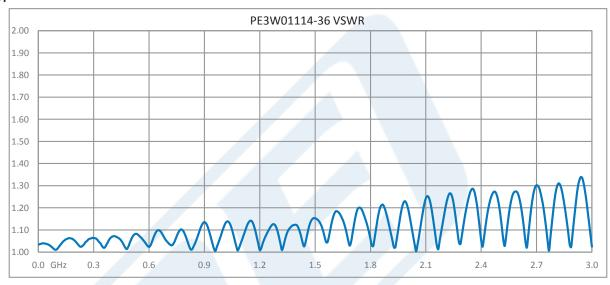


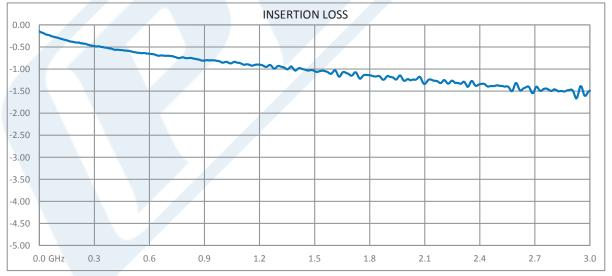


RF Cable Assemblies Technical Data Sheet

PE3W01114-24

Typical Performance Data





Click the following link (or enter part number in "SEARCH" on website) to obtain additional part information including price, inventory and certifications: SMA Male Right Angle to MCX Jack Cable 24 Inch Length Using RG316-DS Coax PE3W01114-24

Pasternack Enterprises, Inc. • P.O. Box 16759, Irvine, CA 92623 **Phone:** (866) 727-8376 or (949) 261-1920 • **Fax:** (949) 261-7451





RF Cable Assemblies Technical Data Sheet

PE3W01114-24

How to Order



Example: PE3W01114-12 = 12 inches long cable PE3W01114-100cm = 100 cm long cable

SMA Male Right Angle to MCX Jack Cable 24 Inch Length Using RG316-DS Coax from Pasternack Enterprises has same day shipment for domestic and International orders. Our RF, microwave and millimeter wave products maintain a 99.4% availability and are part of the broadest selection in the industry.

Click the following link (or enter part number in "SEARCH" on website) to obtain additional part information including price, inventory and certifications: SMA Male Right Angle to MCX Jack Cable 24 Inch Length Using RG316-DS Coax PE3W01114-24

URL: https://www.pasternack.com/sma-male-mcx-jack-rg316-ds-cable-assembly-pe3w01114-24-p.aspx

The information contained in this document is accurate to the best of our knowledge and representative of the part described herein. It may be necessary to make modifications to the part and/or the documentation of the part, in order to implement improvements. Pasternack reserves the right to make such changes as required. Unless otherwise stated, all specifications are nominal. Pasternack does not make any representation or warranty regarding the suitability of the part described herein for any particular purpose, and Pasternack does not assume any liability arising out of the use of any part or documentation.

Pasternack Enterprises, Inc. • P.O. Box 16759, Irvine, CA 92623 **Phone:** (866) 727-8376 or (949) 261-1920 • **Fax:** (949) 261-7451

PE3W01114-24 CAD DrawingSMA Male Right Angle to MCX Jack Cable 24 Inch Length Using RG316-DS Coax

