



RF Cable Assemblies Technical Data Sheet

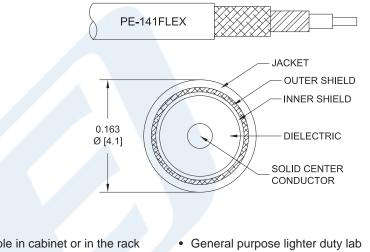
PE3CA1050-24

Configuration

- Connector 1: N Female Bulkhead
- Connector 2: N Male
- Cable Type: PE-141FLEX

Features

- Design operates to 18 GHz
- Shielding effectivity > 90dB
- One time minimum bend radius: 0.4 inch
- Typical N Type VSWR 1.31:1 to 18 GHz



Applications

- · High Performance RF equipment interconnect
- Flexible in cabinet or in the rack requirements Inside the box RF routing
- use

Description

These new high performance flexible cables are made using our PE-141FLEX coax and our new low profile connectors. The high performance flexible design is well suited for connecting RF devices in rack-mount systems, inside RF equipment and for general lab hookup where a more expensive test cable is not required. These cables are similar to the PE30X series which have retractable coupling nuts and thick wall SMA connectors. The heavier duty PE35X test series cables have similar performance, but include a heavy duty strain relief mechanism and extra booting material as well as a thick wall SMA connector to increase the ruggedness of the PE35X cables for use in more demanding test environments.

PE-141FLEX is a flexible cable alternate to Semi Rigid coax and has a solid PTFE resulting in a 69.5% phase velocity. The smooth wall formed by the Braid over Spiral Ribbon design allows for a flexible cable that has similar performance to a solid wall 141 Semi Rigid (RG402) cable.

Electrical Specifications

Description	Minimum	Typical	Maximum	Units
Frequency Range	DC		18	GHz
VSWR			1.4:1	
Return Loss	-15.56			dB
Velocity of Propagation		69.5		%
RF Shielding	90			dB
Group Delay		1.44 [4.72]		ns/ft [ns/m]
Capacitance		29.4 [96.46]		pF/ft [pF/m]

Click the following link (or enter part number in "SEARCH" on website) to obtain additional part information including price, inventory and certifications: N Female Bulkhead to N Male Cable 24 Inch Length Using PE-141FLEX Coax, RoHS PE3CA1050-24

Pasternack Enterprises, Inc. • P.O. Box 16759, Irvine, CA 92623 Phone: (866) 727-8376 or (949) 261-1920 • Fax: (949) 261-7451



ISO 9001 : 2008 Registered





RF Cable Assemblies Technical Data Sheet

PE3CA1050-24

Vrms

Units

Operating Voltage (AC)					335
Specifications by Frequ	iency				
Description	F1	F2	F3	F4	F5

					Onits
3	6	12	18		GHz
0.69	1.01	1.49	1.89		dB
1.18:1	1.25:1	1.3:1	1.4:1		
215	150	105	88		Watts
	1.18:1	3 6 0.69 1.01 1.18:1 1.25:1	3 6 12 0.69 1.01 1.49 1.18:1 1.25:1 1.3:1	3 6 12 18 0.69 1.01 1.49 1.89 1.18:1 1.25:1 1.3:1 1.4:1	3 6 12 18 0.69 1.01 1.49 1.89 1.18:1 1.25:1 1.3:1 1.4:1

Mechanical Specifications

Cable Assembly Length

Weight

Cable

Cable Type Impedance Inner Conductor Type Inner Conductor Material and Plating Dielectric Type Number of Shields Shield Layer 1 Shield Layer 2 Jacket Material Jacket Diameter

One Time Minimum Bend Radius Repeated Minimum Bend Radius 24 in [609.6 mm]

0.22 lbs [99.79 g]

PE-141FLEX 50 Ohms Solid Copper Clad Steel, Silver PTFE 2 Silver Plated Copper Tape Silver Plated Copper Braid FEP 0.163 in [4.14 mm]

0.39 in [9.91 mm] 1.57 in [39.88 mm]

Click the following link (or enter part number in "SEARCH" on website) to obtain additional part information including price, inventory and certifications: N Female Bulkhead to N Male Cable 24 Inch Length Using PE-141FLEX Coax, RoHS PE3CA1050-24

Pasternack Enterprises, Inc. • P.O. Box 16759, Irvine, CA 92623 Phone: (866) 727-8376 or (949) 261-1920 • Fax: (949) 261-7451







RF Cable Assemblies Technical Data Sheet

PE3CA1050-24

Connectors

Description	Connector 1	Connector 2	
Туре	N Female Bulkhead	N Male	
Impedance	50 Ohms	50 Ohms	
Mating Cycles	500	500	
Contact Material and Plating	Beryllium Copper, Gold	Brass, Gold	
Dielectric Type	PTFE	PTFE	
Coupling Nut Material and Plating	Brass, Nickel	Brass, Nickel	
Hex Size		3/4 Inch	
Body Material and Plating	Brass, Nickel	Brass, Nickel	

Environmental Specifications

Temperature	
Operating Range	

-40 to	+150	deg C
--------	------	-------

 Compliance Certifications (visit www.Pasternack.com for current document)

 RoHS Compliant
 Yes

 REACH Compliant
 12/17/2015

Plotted and Other Data

Notes:

Values at 25°C, sea level.

Click the following link (or enter part number in "SEARCH" on website) to obtain additional part information including price, inventory and certifications: N Female Bulkhead to N Male Cable 24 Inch Length Using PE-141FLEX Coax, RoHS PE3CA1050-24

Pasternack Enterprises, Inc. • P.O. Box 16759, Irvine, CA 92623 Phone: (866) 727-8376 or (949) 261-1920 • Fax: (949) 261-7451





RF Cable Assemblies Technical Data Sheet



PE3CA1050-24

Typical Performance Data PE3CA1050-100CM VSWR 1.5 -- Maximum Typical 1.4 1.3 VSWR. dB 1.2 1.1 1 0 8 9 10 11 12 13 14 15 16 17 18 Frequency (GHz) PE3CA1050-100CM Insertion Loss (dB) 1 --- Maximum Typical 0 **dB** -1 -2 -3 0 9 11 12 13 15 17 18 1 2 3 4 5 6 7 8 10 14 16 Frequency (GHz)

Click the following link (or enter part number in "SEARCH" on website) to obtain additional part information including price, inventory and certifications: N Female Bulkhead to N Male Cable 24 Inch Length Using PE-141FLEX Coax, RoHS PE3CA1050-24

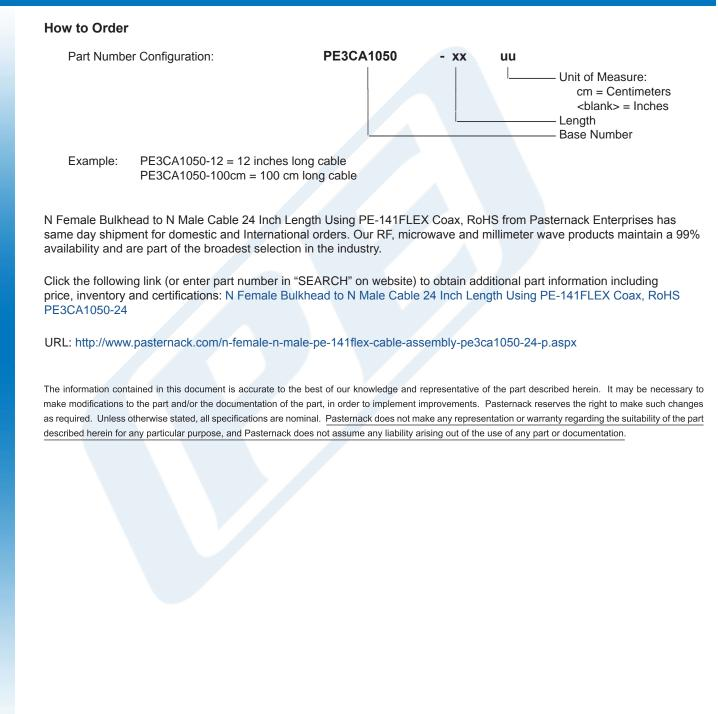
Pasternack Enterprises, Inc. • P.O. Box 16759, Irvine, CA 92623 Phone: (866) 727-8376 or (949) 261-1920 • Fax: (949) 261-7451





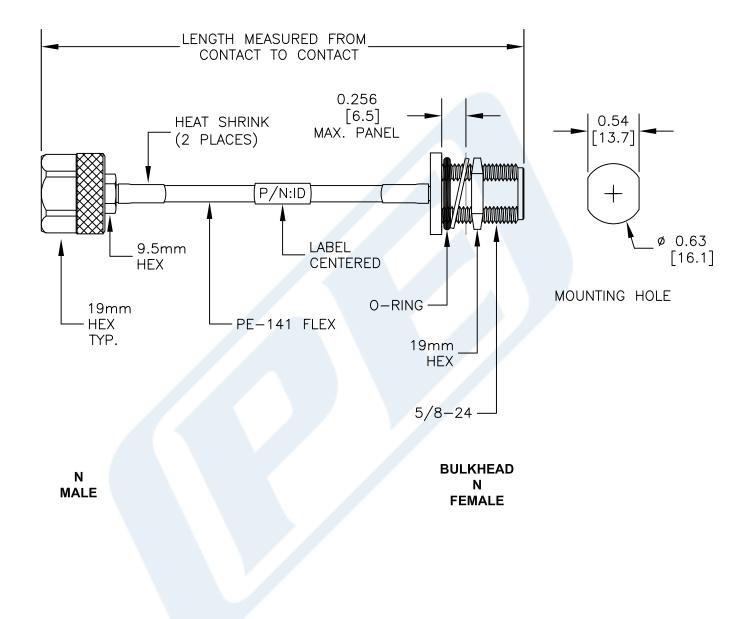
RF Cable Assemblies Technical Data Sheet

PE3CA1050-24



Pasternack Enterprises, Inc. • P.O. Box 16759, Irvine, CA 92623 Phone: (866) 727-8376 or (949) 261-1920 • Fax: (949) 261-7451





P.O. Box 16759 Irvine CA 92623	NOTES: 1. UNLESS OTHERWISE SPECIFIED ALL DIMENSIONS ARE NOMINAL. 2. ALL SPECIFICATIONS ARE SUBJECT TO CHANGE WITHOUT NOTICE AT ANY TIME. 3. DIMENSIONS ARE IN INCHES [mm]. 4. LENGTH TOLERANCE IS ± 1.5% OR 3/8", WHICHEVER IS GREATER.					
	DWG TITLE		ESCI	FSCM NO. 53919		
	PE3CA	1050	F301	F3CM NO. 53919		
	CAD FILE	032715	SCALE N/A	SIZE A	150	