



RF Cable Assemblies Technical Data Sheet

PE3CA1038-12

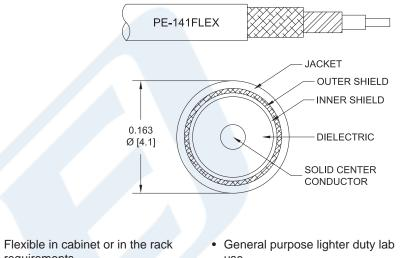
Configuration

- Connector 1: SMA Female Bulkhead
- Connector 2: SMA Male
- Cable Type: PE-141FLEX

Features

- Design operates to 26 GHz
- Shielding effectivity > 90dB
- One time minimum bend radius: 0.4 inch
- Typical SMA VSWR 1.40:1 to 26 GHz

High Performance RF equipment



requirements Inside the box RF routing

use

Description

Applications

interconnect

These new high performance flexible cables are made using our PE-141FLEX coax and our new low profile connectors. The high performance flexible design is well suited for connecting RF devices in rack-mount systems, inside RF equipment and for general lab hookup where a more expensive test cable is not required. These cables are similar to the PE30X series which have retractable coupling nuts and thick wall SMA connectors. The heavier duty PE35X test series cables have similar performance, but include a heavy duty strain relief mechanism and extra booting material as well as a thick wall SMA connector to increase the ruggedness of the PE35X cables for use in more demanding test environments.

PE-141FLEX is a flexible cable alternate to Semi Rigid coax and has a solid PTFE resulting in a 69.5% phase velocity. The smooth wall formed by the Braid over Spiral Ribbon design allows for a flexible cable that has similar performance to a solid wall 141 Semi Rigid (RG402) cable.

Electrical Specifications

Description	Minimum	Typical	Maximum	Units	
Frequency Range	DC		26	GHz	
VSWR			1.4:1		
Return Loss			15.56	dB	
Velocity of Propagation		69.5		%	
RF Shielding	90			dB	
Group Delay		1.44 [4.72]		ns/ft [ns/m]	
Capacitance		29.4 [96.46]		pF/ft [pF/m]	
Operating Voltage (AC)			250	Vrms	

Click the following link (or enter part number in "SEARCH" on website) to obtain additional part information including price, inventory and certifications: SMA Female Bulkhead to SMA Male Cable 12 Inch Length Using PE-141FLEX Coax, RoHS PE3CA1038-12

Pasternack Enterprises, Inc. • P.O. Box 16759, Irvine, CA 92623 Phone: (866) 727-8376 or (949) 261-1920 • Fax: (949) 261-7451 Sales@Pasternack.com • Techsupport@Pasternack.com

ISO 9001 : 2008 Registered



RF Cable Assemblies Technical Data Sheet

0.1

PE3CA1038-12

Specifications by Frequency

F1	F2	F3	F4	F5	Units
3	6	12	18	26	GHz
0.4	0.6	0.88	1.1	1.28	dB
1.12:1	1.2:1	1.25:1	1.35:1	1.4:1	
215	150	105	88	75	Watts
	3 0.4 1.12:1	3 6 0.4 0.6 1.12:1 1.2:1	3 6 12 0.4 0.6 0.88 1.12:1 1.2:1 1.25:1	3 6 12 18 0.4 0.6 0.88 1.1 1.12:1 1.2:1 1.25:1 1.35:1	3 6 12 18 26 0.4 0.6 0.88 1.1 1.28 1.12:1 1.2:1 1.25:1 1.35:1 1.4:1

Mechanical Specifications

Cable Assembly Length*

Weight

Cable

Cable Type Impedance Inner Conductor Type Inner Conductor Material and Plating Dielectric Type Number of Shields Shield Layer 1 Shield Layer 2 Outer Conductor 1 Material and Plating Outer Conductor 2 Material and Plating Jacket Material Jacket Diameter

One Time Minimum Bend Radius Repeated Minimum Bend Radius

12 in [304.8 mm] 0.05 lbs [22.68 g]

PE-141FLEX 50 Ohms Solid Copper Clad Steel, Silver PTFE 2 Silver Plated Copper Tape Silver Plated Copper Braid Silver Plated Copper Tape Silver Plated Copper Braid FEP 0.163 in [4.14 mm]

0.4 in [10.16 mm] 1.58 in [40.13 mm]

Click the following link (or enter part number in "SEARCH" on website) to obtain additional part information including price, inventory and certifications: SMA Female Bulkhead to SMA Male Cable 12 Inch Length Using PE-141FLEX Coax, RoHS PE3CA1038-12

ISO 9001 : 2008 Registered

Pasternack Enterprises, Inc. • P.O. Box 16759, Irvine, CA 92623 **Phone:** (866) 727-8376 or (949) 261-1920 • **Fax:** (949) 261-7451 **Sales@Pasternack.com** • Techsupport@Pasternack.com

© 2017 Pasternack Enterprises All Rights Reserved





RF Cable Assemblies Technical Data Sheet

PE3CA1038-12

Connectors

Description	Connector 1	Connector 2 SMA Male		
Туре	SMA Female Bulkhead			
Impedance	50 Ohms	50 Ohms		
Mating Cycles	500	500		
Contact Material and Plating	Beryllium Copper, Gold	Brass, Gold		
Dielectric Type	PTFE	PTFE		
Body Material and Plating	Stainless Steel, Gold	Stainless Steel, Gold		
Coupling Nut Material and Plating		Passivated Stainless Steel		
Hex Size		5/16 Inch		
Seal Gasket Material	Silicon			

Mechanical Specification Notes:

*All cable assemblies have a length tolerance of 1.5% or $\pm 3/8$ ", whichever is greater.

Environmental Specifications

Temperature Operating Range

-40 to +150 deg C

Compliance Certifications (see product page for current document)

Plotted and Other Data

Notes:

• Values at 25°C, sea level.

Click the following link (or enter part number in "SEARCH" on website) to obtain additional part information including price, inventory and certifications: SMA Female Bulkhead to SMA Male Cable 12 Inch Length Using PE-141FLEX Coax, RoHS PE3CA1038-12

Pasternack Enterprises, Inc. • P.O. Box 16759, Irvine, CA 92623 **Phone:** (866) 727-8376 or (949) 261-1920 • **Fax:** (949) 261-7451 Sales@Pasternack.com • Techsupport@Pasternack.com

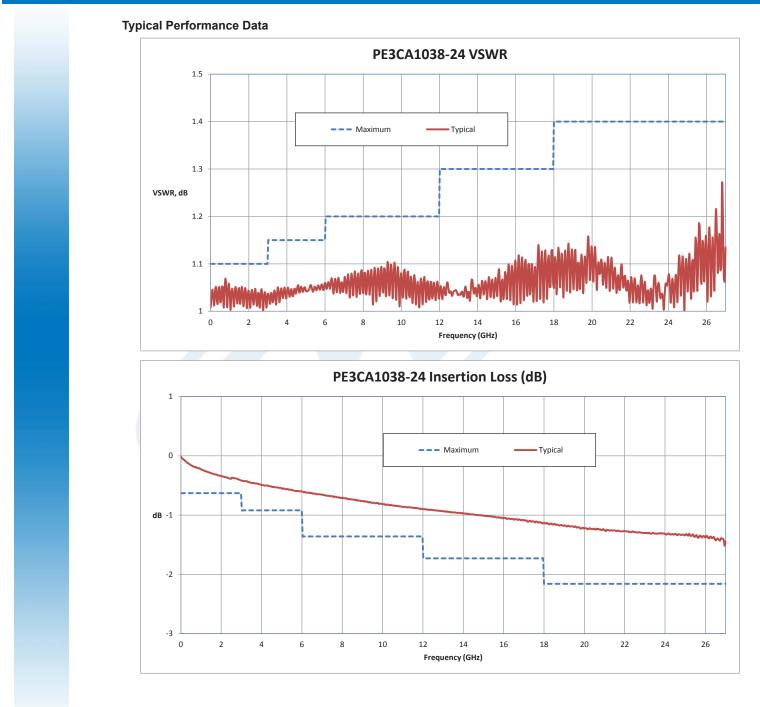






RF Cable Assemblies Technical Data Sheet

PE3CA1038-12



Click the following link (or enter part number in "SEARCH" on website) to obtain additional part information including price, inventory and certifications: SMA Female Bulkhead to SMA Male Cable 12 Inch Length Using PE-141FLEX Coax, RoHS PE3CA1038-12

ISO 9001 : 2008 Registered

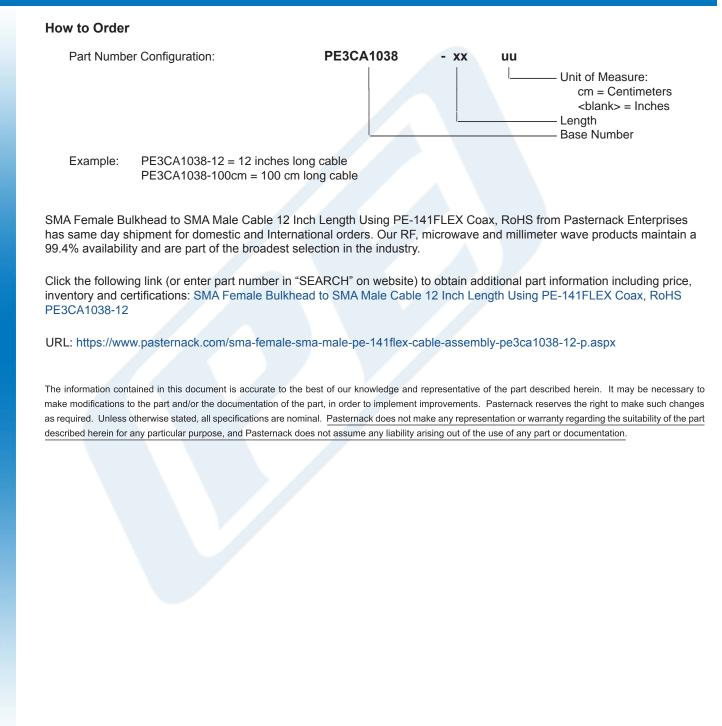
Pasternack Enterprises, Inc. • P.O. Box 16759, Irvine, CA 92623 **Phone:** (866) 727-8376 or (949) 261-1920 • **Fax:** (949) 261-7451 Sales@Pasternack.com • Techsupport@Pasternack.com






RF Cable Assemblies Technical Data Sheet

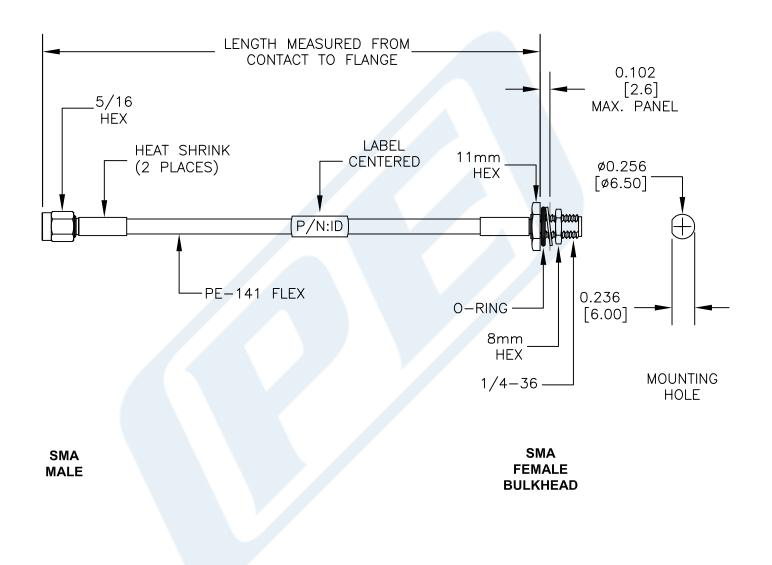
PE3CA1038-12



Pasternack Enterprises, Inc. • P.O. Box 16759, Irvine, CA 92623 **Phone:** (866) 727-8376 or (949) 261-1920 • **Fax:** (949) 261-7451 **Sales@Pasternack.com** • Techsupport@Pasternack.com



PE3CA1038-12 CAD Drawing SMA Female Bulkhead to SMA Male Cable 12 Inch Length Using PE-141FLEX Coax, RoHS



PEP PASTERNACK THE ENGINEER'S RF SOURCE	NOTES: 1. UNLESS OTHERWISE SPECIFIED ALL DIMENSIONS ARE NOMINAL. 2. ALL SPECIFICATIONS ARE SUBJECT TO CHANGE WITHOUT NOTICE AT ANY TIME. 3. DIMENSIONS ARE IN INCHES [mm]. 4. LENGTH TOLERANCE IS \pm 1.5% OR 3/8", WHICHEVER IS GREATER.					
Pasternack Enterprises, Inc. P.O. Box 16759 Irvine CA 92623	DWG TITLE PE3CA1038			FSCM NO. 53919		
Phone: (949) 261-1920 Fax: (949) 261-7451 Website: www.pasternack.com E-Mail: sales@pasternack.com						
website: www.pastemack.com E-Mail: sales@pastemack.com	CAD FILE	040915	SCAL	LE N/A	SIZE A	150