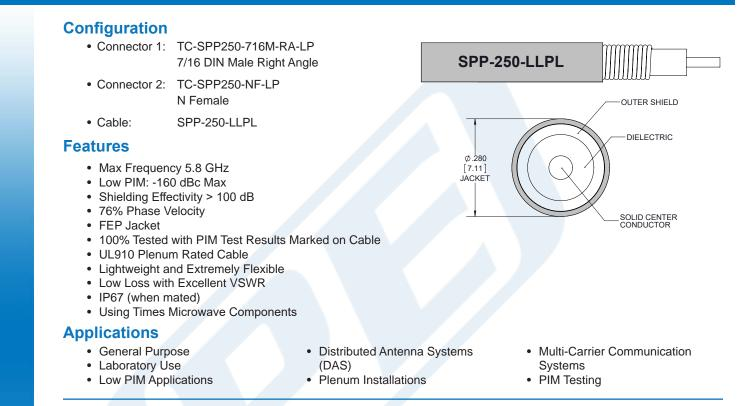




PE3C6196-50CM

RF Cable Assemblies Technical Data Sheet



Description

Pasternack's PE3C6196-50CM 7/16 DIN male right angle to type N female 50 cm cable using SPP-250-LLPL coax is part of our full line of RF components available for same-day shipping. Pasternack's corrugated RF cable assemblies are ideal for applications where durability and high power are needed. This Pasternack 7/16 DIN to type N cable assembly has a male to female gender configuration with 50 ohm corrugated SPP-250-LLPL coax. The PE3C6196-50CM 7/16 DIN male to type N female cable assembly operates to 5.8 GHz. Our low PIM design also offers excellent passive intermodulation performance with PIM levels better than -160 dBc. The right angle 7/16 DIN interface on the SPP-250-LLPL cable allows for easier connections in tight spaces. Times Microwave cable is used in each assembly and TMS components are used to form connections with the super flexible low PIM cable. These cable assemblies are expertly built to satisfy your specific need with high quality Times Microwave Systems manufactured parts.

Custom versions of most RF cable assemblies can be built and shipped same day. Custom cable assembly lengths can be obtained by specifying the desired length on the web site at time of order or by contacting a sales representative. Other available RF cable assembly value added services include connector orientation or clocking, heat shrink booting and custom labeling. RF testing can also be performed to document the electrical performance of your cable assembly.

Click the following link (or enter part number in "SEARCH" on website) to obtain additional part information including price, inventory and certifications: Plenum 7/16 DIN Male Right Angle to N Female Low PIM Cable 50 cm Length Using SPP-250-LLPL Coax Using Times Microwave Parts PE3C6196-50CM

Pasternack Enterprises, Inc. • P.O. Box 16759, Irvine, CA 92623 Phone: (866) 727-8376 or (949) 261-1920 • Fax: (949) 261-7451

Sales@Pasternack.com • Techsupport@Pasternack.com





RF Cable Assemblies Technical Data Sheet

PE3C6196-50CM

Electrical Specifications

Description	Minimum	Typical	Maximum	Units
Frequency Range	DC		5.8	GHz
VSWR			1.4:1	
Velocity of Propagation		76		%
RF Shielding	100			dB
Passive Intermodulation		-165	-160	dBc
Capacitance		27 [88.58]		pF/ft [pF/m]
Inductance		0.067 [0.22]		uH/ft [uH/m]
C Resistance Inner Conductor		3 [9.84]		Ω/1000ft [Ω/Km]

Specifications by Frequency

Description	F1	F2	F3	F4	F5	Units
Frequency	0.45	0.7	1	2.5	5.8	GHz
Insertion Loss (Max.)	0.27	0.28	0.3	0.36	0.45	dB

Electrical Specification Notes:

PIM test results vary between cables

The Insertion Loss data above is based on the performance specifications of the coax used in this assembly. The Insertion Loss includes an estimated insertion loss of 0.1 dB per connector.

Mechanical Specifications

Cable Assembly

Description	Minimum	Typical	Maximum	Units
Length		19.7 [500.0]		in [mm]
Jacket Diameter		0.28 [7.11]		in [mm]
One Time Minimum Bend Radius	1.25			in
Bending Moment		0.8		lbs-ft

Click the following link (or enter part number in "SEARCH" on website) to obtain additional part information including price, inventory and certifications: Plenum 7/16 DIN Male Right Angle to N Female Low PIM Cable 50 cm Length Using SPP-250-LLPL Coax Using Times Microwave Parts PE3C6196-50CM



RF Cable Assemblies Technical Data Sheet

PE3C6196-50CM

Cable Characteristics

Specification	
SPP-250-LLPL	
50 Ohms	
Solid	
Copper	
PTFE	
1	
Helically Corrugated Copper Tube	
Copper	
0.25 in [6.35 mm]	
FEP, Blue	
	SPP-250-LLPL 50 Ohms Solid Copper PTFE 1 1 Helically Corrugated Copper Tube Copper 0.25 in [6.35 mm]

Connector Characteristics

Description	Connector 1	Connector 2	
Туре	7/16 DIN Male Right Angle	N Female	
Impedance	50 Ohms	50 Ohms	
Contact Material and Plating	Brass, Silver	Phosphor Bronze, Silver	
Contact Plating Specification	196µ in	196µ in	
Dielectric Type	PTFE	PTFE	
Outer Conductor Material and Plating		Brass, Tri-Metal	
Outer Conductor Plating Specification		118µ in	
Body Material and Plating	Brass, Nickel	Brass, Tri-Metal	
Body Plating Specification	118µ in	118µ in	
Coupling Nut Material and Plating	Brass, Nickel		
Coupling Nut Plating Specification	118µ in		
Torque	22.127 ft-lbs 30 Nm	10 in-lbs 1.13 Nm	

Mechanical Specification Notes:


Environmental Specifications

-55 to +200 deg C	
-55 to +200 deg C	
UL910	
-	-55 to +200 deg C

Click the following link (or enter part number in "SEARCH" on website) to obtain additional part information including price, inventory and certifications: Plenum 7/16 DIN Male Right Angle to N Female Low PIM Cable 50 cm Length Using SPP-250-LLPL Coax Using Times Microwave Parts PE3C6196-50CM



RF Cable Assemblies Technical Data Sheet



Click the following link (or enter part number in "SEARCH" on website) to obtain additional part information including price, inventory and certifications: Plenum 7/16 DIN Male Right Angle to N Female Low PIM Cable 50 cm Length Using SPP-250-LLPL Coax Using Times Microwave Parts PE3C6196-50CM



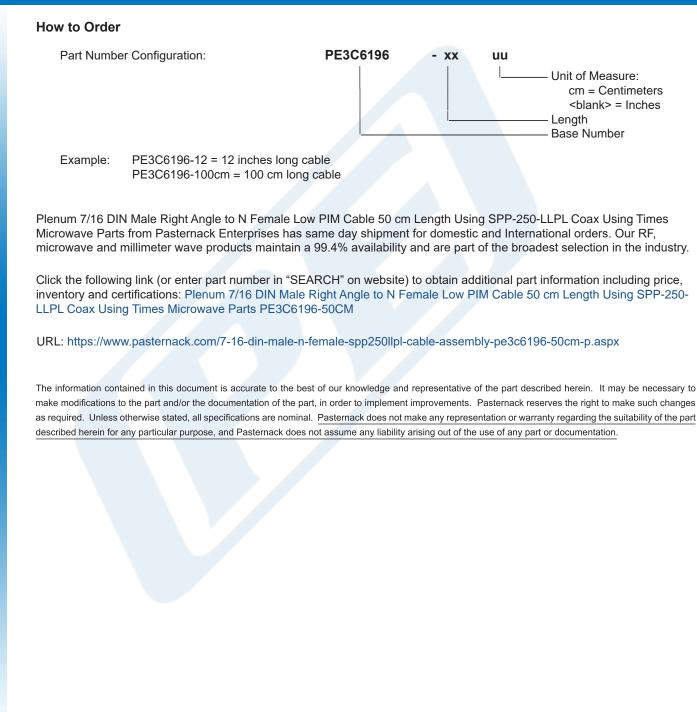






RF Cable Assemblies Technical Data Sheet

PE3C6196-50CM



PE3C6196-50CM CAD Drawing Plenum 7/16 DIN Male Right Angle to N Female Low PIM Cable 50 cm Length Using SPP-250-LLPL Coax Using Times Microwave Parts

