

RF Cable Assemblies Technical Data Sheet

Configuration

- Connector 1: Slide-On BMA Plug Bulkhead
- Connector 2: SMA Male Right Angle
- Cable Type: RG400

Features

- Max Frequency 12.4 GHz
- 70% Phase Velocity
- Double Shielded
- FEP Jacket
- Good VSWR of 1.4:1
- Gold Plated BMA Contacts
- · Low Engagement Force BMA interface
- · In stock and ready to ship

Applications

- General Purpose
- Laboratory Use BMA Cable RF Backplanes
- Blind Mate BMA Test
- Rack and Panel
- Phased Array Interconnects
- High Speed Switching Networks

Description

Pasternack's BMA cable assemblies using RG400/U Coax are part of our full line of RF components available for same-day shipping. These BMA cable assemblies are designed to connect BMA system components, BMA racks, or BMA backplanes, delivering signal frequencies as high as 22 GHz. Our family of BMA cables can also be used to connect switching networks or phase-matched antenna arrays where low loss BMA interconnects are desired. If none of our standard options fit your application, you can specify your own custom BMA cable assembly using Pasternack's online Cable Creator.

Our BMA cable assembly datasheet specifications and drawing with dimensions are shown below in this PDF. Pasternack's broad catalog of RF, microwave and millimeter wave cable assemblies allow designers to configure and customize their signal connections however they like. Whether the need is to provide BMA cabling or blind mate rack connections, Pasternack has the right cable assemblies for the job. Pasternack can also expertly build your custom cable assemblies for you and ship same dav.

Click the following link (or enter part number in "SEARCH" on website) to obtain additional part information including price, inventory and certifications: Slide-On BMA Plug Bulkhead to SMA Male Right Angle Cable 12 Inch Length Using RG400 Coax PE3C4957-12

PE3C4957-12 REV 1.1

Pasternack Enterprises, Inc. • P.O. Box 16759, Irvine, CA 92623 Phone: (866) 727-8376 or (949) 261-1920 • Fax: (949) 261-7451 Sales@Pasternack.com • Techsupport@Pasternack.com



PE3C4957-12





RF Cable Assemblies Technical Data Sheet

PE3C4957-12

Electrical Specifications

Description	Minimum	Typical	Maximum	Units
Frequency Range	DC		12.4	GHz
VSWR			1.4:1	
Return Loss			15.56	dB
Velocity of Propagation		70		%
Capacitance		32 [104.99]		pF/ft [pF/m]
Operating Voltage (AC)			350	Vrms

Specifications by Frequency

Description	F1	F2	F3	F4	F5	Units
Frequency	0.5	1	2.5	5	12.4	GHz
Insertion Loss (Typ.)	0.3	0.35	0.44	0.56	0.8	dB

Mechanical Specifications

Cable Assembly Length* Diameter

Cable

Cable Type Impedance Inner Conductor Type Inner Conductor Material and Plating Dielectric Type Number of Shields Shield Layer 1 Shield Layer 2 Jacket Material Jacket Diameter

Repeated Minimum Bend Radius

12 in [304.8 mm] 0.315 in [8 mm]

RG400 50 Ohms Stranded Copper, Silver PTFE 2 Silver Plated Copper Braid Silver Plated Copper Braid FEP, Tan 0.195 in [4.95 mm]

1 in [25.4 mm]

Click the following link (or enter part number in "SEARCH" on website) to obtain additional part information including price, inventory and certifications: Slide-On BMA Plug Bulkhead to SMA Male Right Angle Cable 12 Inch Length Using RG400 Coax PE3C4957-12

Pasternack Enterprises, Inc. • P.O. Box 16759, Irvine, CA 92623 **Phone:** (866) 727-8376 or (949) 261-1920 • **Fax:** (949) 261-7451 Sales@Pasternack.com • Techsupport@Pasternack.com

© 2018 Pasternack Enterprises All Rights Reserved





RF Cable Assemblies Technical Data Sheet

PE3C4957-12

MERNSK

Connectors

Description	Connector 1	Connector 2 SMA Male Right Angle	
Туре	BMA Plug Bulkhead		
Specification		MIL-STD-348A	
Impedance	50 Ohms	50 Ohms	
Connection Method	Slide-On		
Contact Material and Plating	Bronze, Gold	Brass, Gold	
Contact Plating Specification	51.18µ in. minimum	50 µin minimum	
Dielectric Type	PTFE	PTFE	
Outer Conductor Material and Plating	Brass, Tri-Metal		
Body Material and Plating	Brass, Tri-Metal	Brass, Nickel	
Body Plating Specification		100 µin minimum	
Coupling Nut Material and Plating		Brass, Nickel	
Coupling Nut Plating Specification		100 µin minimum	
Hex Size	8 mm	5/16 inch	
Torque		3 in-lbs [0.34 Nm]	

Mechanical Specification Notes:

*All cable assemblies have a length tolerance of 1.5% or \pm 3/8", whichever is greater.

Environmental Specifications

Temperature Operating Range

-55 to +125 deg C

Compliance Certifications (see product page for current document)

Plotted and Other Data

Notes:

Click the following link (or enter part number in "SEARCH" on website) to obtain additional part information including price, inventory and certifications: Slide-On BMA Plug Bulkhead to SMA Male Right Angle Cable 12 Inch Length Using RG400 Coax PE3C4957-12

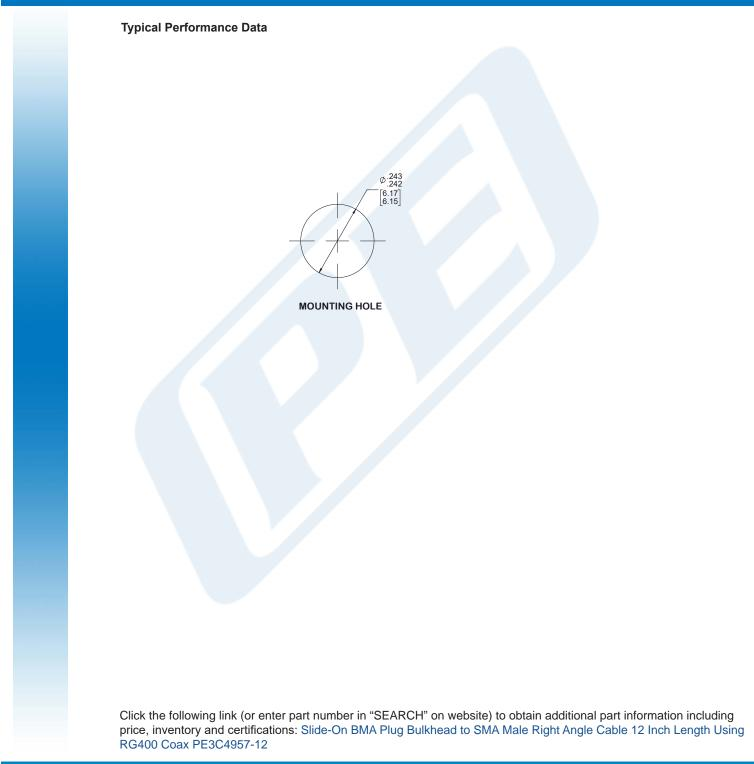
ISO 9001 : 2008 Registered



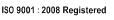
RF Cable Assemblies Technical Data Sheet



PE3C4957-12



Pasternack Enterprises, Inc. • P.O. Box 16759, Irvine, CA 92623 **Phone:** (866) 727-8376 or (949) 261-1920 • **Fax:** (949) 261-7451 Sales@Pasternack.com • Techsupport@Pasternack.com

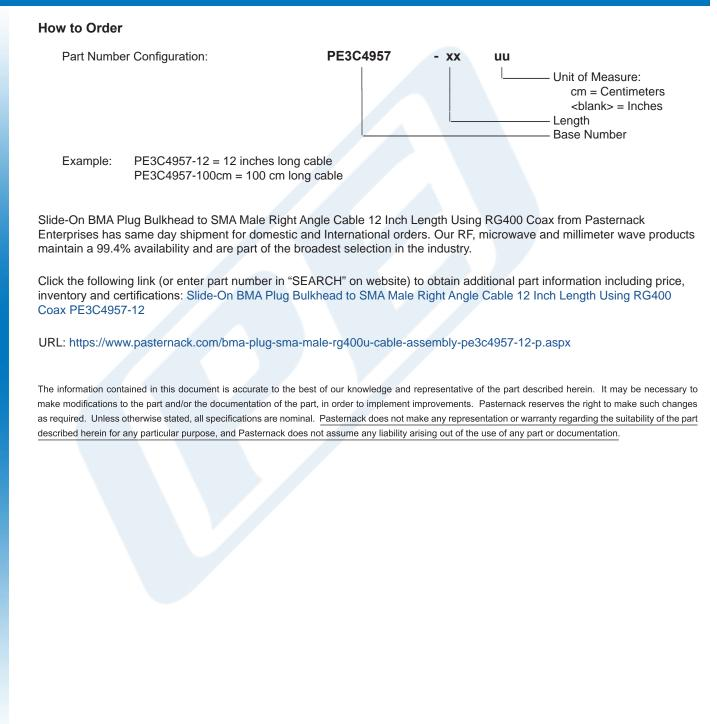






RF Cable Assemblies Technical Data Sheet

PE3C4957-12



Pasternack Enterprises, Inc. • P.O. Box 16759, Irvine, CA 92623 **Phone:** (866) 727-8376 or (949) 261-1920 • **Fax:** (949) 261-7451 Sales@Pasternack.com • Techsupport@Pasternack.com

PE3C4957-12 CAD Drawing Slide-On BMA Plug Bulkhead to SMA Male Right Angle Cable 12 Inch Length Using RG400 Coax

