



RF Cable Assemblies Technical Data Sheet

PE3C4953-60

Configuration

- · Connector 1: Slide-On BMA Plug Bulkhead
- · Connector 2: Snap-On BMA Jack
- Cable Type: RG400

Features

- Max Frequency 12.4 GHz
- 70% Phase Velocity
- · Double Shielded
- FEP Jacket
- Good VSWR of 1.4:1
- Gold Plated BMA Contacts
- · Low Engagement Force BMA interface
- · In stock and ready to ship

Applications

- General Purpose
- Laboratory Use BMA Cable RF Backplanes
- . Blind Mate BMA Test
- Rack and Panel
- · Phased Array Interconnects

High Speed Switching Networks

Description

Pasternack's BMA cable assemblies using RG400/U Coax are part of our full line of RF components available for same-day shipping. These BMA cable assemblies are designed to connect BMA system components, BMA racks, or BMA backplanes, delivering signal frequencies as high as 22 GHz. Our family of BMA cables can also be used to connect switching networks or phase-matched antenna arrays where low loss BMA interconnects are desired. If none of our standard options fit your application, you can specify your own custom BMA cable assembly using Pasternack's online Cable Creator.

Our BMA cable assembly datasheet specifications and drawing with dimensions are shown below in this PDF. Pasternack's broad catalog of RF, microwave and millimeter wave cable assemblies allow designers to configure and customize their signal connections however they like. Whether the need is to provide BMA cabling or blind mate rack connections, Pasternack has the right cable assemblies for the job. Pasternack can also expertly build your custom cable assemblies for you and ship same day.

Click the following link (or enter part number in "SEARCH" on website) to obtain additional part information including price, inventory and certifications: Slide-On BMA Plug Bulkhead to Snap-On BMA Jack Cable 60 Inch Length Using RG400 Coax PE3C4953-60

PE3C4953-60 REV 1.0

ISO 9001 : 2008 Registered





RF Cable Assemblies Technical Data Sheet

PE3C4953-60

Electrical Specifications

Description	Minimum	Typical	Maximum	Units
Frequency Range	DC		12.4	GHz
VSWR		7,55	1.4:1	
Return Loss			15.56	dB
Velocity of Propagation		70		%
Capacitance		32 [104.99]		pF/ft [pF/m]
Operating Voltage (AC)			350	Vrms

Specifications by Frequency

Description	F1	F2	F3	F4	F5	Units
Frequency	0.5	1	2.5	5	12.4	GHz
Insertion Loss (Typ.)	0.7	0.95	1.4	2	3.2	dB

Mechanical Specifications

Cable Assembly

Length* 60 in [152.4 cm]
Diameter 0.35 in [8.89 mm]

Cable

Cable TypeRG400Impedance50 OhmsInner Conductor TypeStrandedInner Conductor Material and PlatingCopper, SilverDielectric TypePTFE

Dielectric Type P7
Number of Shields 2
Shield Lever 4

Shield Layer 1 Silver Plated Copper Braid
Shield Layer 2 Silver Plated Copper Braid
Jacket Material FEP. Tan

Jacket Diameter 0.195 in [4.95 mm]

Repeated Minimum Bend Radius 1 in [25.4 mm]

Click the following link (or enter part number in "SEARCH" on website) to obtain additional part information including price, inventory and certifications: Slide-On BMA Plug Bulkhead to Snap-On BMA Jack Cable 60 Inch Length Using RG400 Coax PE3C4953-60







RF Cable Assemblies Technical Data Sheet

PE3C4953-60

Connectors

Connector 1	Connector 2		
BMA Plug Bulkhead	BMA Jack		
50 Ohms	50 Ohms		
Slide-On	Snap-On		
Bronze, Gold	Beryllium Copper, Gold		
51.18µ in. minimum	51.18µ in. minimum		
PTFE			
Brass, Tri-Metal	Beryllium Copper, Gold		
Brass, Tri-Metal	Passivated Stainless Steel		
8 mm			
	BMA Plug Bulkhead 50 Ohms Slide-On Bronze, Gold 51.18µ in. minimum PTFE Brass, Tri-Metal Brass, Tri-Metal		

Mechanical Specification Notes:

Environmental Specifications

Temperature

Operating Range

-55 to +125 deg C

Compliance Certifications (see product page for current document)

Plotted and Other Data

Notes:

Click the following link (or enter part number in "SEARCH" on website) to obtain additional part information including price, inventory and certifications: Slide-On BMA Plug Bulkhead to Snap-On BMA Jack Cable 60 Inch Length Using RG400 Coax PE3C4953-60



^{*}All cable assemblies have a length tolerance of 1.5% or \pm 3/8", whichever is greater.

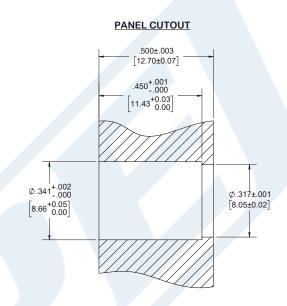




RF Cable Assemblies Technical Data Sheet


PE3C4953-60

Typical Performance Data



PANEL DRILLING

BMA PLUG BULKHEAD CUTOUT



Click the following link (or enter part number in "SEARCH" on website) to obtain additional part information including price, inventory and certifications: Slide-On BMA Plug Bulkhead to Snap-On BMA Jack Cable 60 Inch Length Using RG400 Coax PE3C4953-60



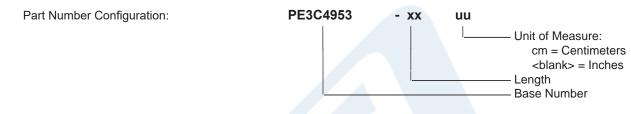




RF Cable Assemblies Technical Data Sheet

PE3C4953-60

How to Order



Example: PE3C4953-12 = 12 inches long cable PE3C4953-100cm = 100 cm long cable

Slide-On BMA Plug Bulkhead to Snap-On BMA Jack Cable 60 Inch Length Using RG400 Coax from Pasternack Enterprises has same day shipment for domestic and International orders. Our RF, microwave and millimeter wave products maintain a 99.4% availability and are part of the broadest selection in the industry.

Click the following link (or enter part number in "SEARCH" on website) to obtain additional part information including price, inventory and certifications: Slide-On BMA Plug Bulkhead to Snap-On BMA Jack Cable 60 Inch Length Using RG400 Coax PE3C4953-60

URL: https://www.pasternack.com/bma-plug-bma-jack-rg400u-cable-assembly-pe3c4953-60-p.aspx

PE3C4953-60 REV 1.0

The information contained in this document is accurate to the best of our knowledge and representative of the part described herein. It may be necessary to make modifications to the part and/or the documentation of the part, in order to implement improvements. Pasternack reserves the right to make such changes as required. Unless otherwise stated, all specifications are nominal. Pasternack does not make any representation or warranty regarding the suitability of the part described herein for any particular purpose, and Pasternack does not assume any liability arising out of the use of any part or documentation.



PE3C4953-60 CAD DrawingSlide-On BMA Plug Bulkhead to Snap-On BMA Jack

