



RF Cable Assemblies Technical Data Sheet

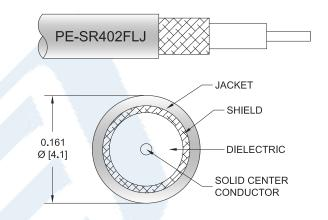
PE3C4919-60

Configuration

- Connector 1: Slide-On BMA Jack 2 Hole Flange
- Connector 2: BNC Male
- Cable Type: PE-SR402FLJ

Features

- Max Frequency 4 GHz
- Shielding Effectivity > 100 dB
- 70% Phase Velocity
- FEP Jacket
- Good VSWR of 1.5:1
- Gold Plated BMA Contacts
- · Low Engagement Force BMA interface
- · In stock and ready to ship



Applications

- · General Purpose
- Laboratory Use BMA Cable RF Backplanes
- Blind Mate BMA Test
- Rack and Panel
- Phased Array Interconnects

High Speed Switching Networks

Description

Pasternack's BMA cable assemblies using PE-SR402FLJ Coax are part of our full line of RF components available for same-day shipping. These BMA cable assemblies are designed to connect BMA system components, BMA racks, or BMA backplanes, delivering signal frequencies as high as 22 GHz. Our family of BMA cables can also be used to connect switching networks or phase-matched antenna arrays where low loss BMA interconnects are desired. If none of our standard options fit your application, you can specify your own custom BMA cable assembly using Pasternack's online Cable Creator.

Our BMA cable assembly datasheet specifications and drawing with dimensions are shown below in this PDF. Pasternack's broad catalog of RF, microwave and millimeter wave cable assemblies allow designers to configure and customize their signal connections however they like. Whether the need is to provide BMA cabling or blind mate rack connections, Pasternack has the right cable assemblies for the job. Pasternack can also expertly build your custom cable assemblies for you and ship same day.

Click the following link (or enter part number in "SEARCH" on website) to obtain additional part information including price, inventory and certifications: Slide-On BMA Jack 2 Hole Flange to BNC Male Cable 60 Inch Length Using PE-SR402FLJ Coax PE3C4919-60





RF Cable Assemblies Technical Data Sheet

PE3C4919-60

Electrical Specifications

Description	Minimum	Typical	Maximum	Units
Frequency Range	DC		4	GHz
VSWR		11/1/20	1.5:1	
Return Loss			15.56	dB
Velocity of Propagation		70		%
RF Shielding	100			dB
Group Delay		1.43 [4.69]		ns/ft [ns/m]
Capacitance		29 [95.14]		pF/ft [pF/m]
Operating Voltage (AC)			350	Vrms

Specifications by Frequency

Description	F1	F2	F3	F4	F5	Units
Frequency	0.1	0.25	0.5	1	4	GHz
Insertion Loss (Typ.)	0.35	0.45	0.6	0.8	1.4	dB

Mechanical Specifications

Cable Assembly

Length* 60 in [152.4 cm]
Diameter 0.74 in [18.8 mm]

Cable

Cable Type PE-SR402FLJ Impedance 50 Ohms Inner Conductor Type Solid

Inner Conductor Material and Plating Copper Clad Steel, Silver

Dielectric Type PTFE
Number of Shields 1

Shield Layer 1 Tinned Copper Braid

Jacket Material FEP, Black

Jacket Diameter 0.161 in [4.09 mm]

One Time Minimum Bend Radius 0.315 in [8 mm]
Repeated Minimum Bend Radius 1.575 in [40.01 mm]

Click the following link (or enter part number in "SEARCH" on website) to obtain additional part information including price, inventory and certifications: Slide-On BMA Jack 2 Hole Flange to BNC Male Cable 60 Inch Length Using PE-SR402FLJ Coax PE3C4919-60

Pasternack Enterprises, Inc. • P.O. Box 16759, Irvine, CA 92623 **Phone:** (866) 727-8376 or (949) 261-1920 • **Fax:** (949) 261-7451

Sales@Pasternack.com • Techsupport@Pasternack.com





RF Cable Assemblies Technical Data Sheet

PE3C4919-60

Connectors

	Connector 2 BNC Male		
BMA Jack 2 Hole Flange			
	MIL-STD-348A		
50 Ohms	50 Ohms		
Slide-On			
Beryllium Copper, Gold	Brass, Gold		
	30 μin minimum		
PTFE	PTFE		
Beryllium Copper, Gold			
Brass, Tri-Metal	Brass, Gold		
	3 µin minimum		
A	Brass, Nickel		
	100 μin minimum		
	50 Ohms Slide-On Beryllium Copper, Gold PTFE Beryllium Copper, Gold		

Mechanical Specification Notes:

Environmental Specifications

Temperature

Operating Range

-40 to +100 deg C

Compliance Certifications (see product page for current document)

Plotted and Other Data

Notes:

Click the following link (or enter part number in "SEARCH" on website) to obtain additional part information including price, inventory and certifications: Slide-On BMA Jack 2 Hole Flange to BNC Male Cable 60 Inch Length Using PE-SR402FLJ Coax PE3C4919-60

^{*}All cable assemblies have a length tolerance of 1.5% or ± 3/8", whichever is greater.

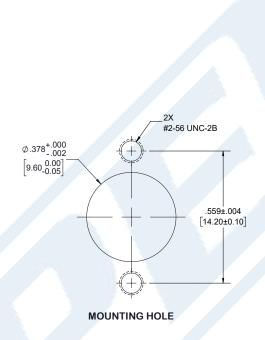




RF Cable Assemblies Technical Data Sheet

PE3C4919-60

Typical Performance Data



Click the following link (or enter part number in "SEARCH" on website) to obtain additional part information including price, inventory and certifications: Slide-On BMA Jack 2 Hole Flange to BNC Male Cable 60 Inch Length Using PE-SR402FLJ Coax PE3C4919-60

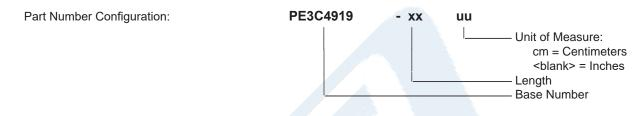




RF Cable Assemblies Technical Data Sheet

PE3C4919-60

How to Order



Example: PE3C4919-12 = 12 inches long cable PE3C4919-100cm = 100 cm long cable

Slide-On BMA Jack 2 Hole Flange to BNC Male Cable 60 Inch Length Using PE-SR402FLJ Coax from Pasternack Enterprises has same day shipment for domestic and International orders. Our RF, microwave and millimeter wave products maintain a 99.4% availability and are part of the broadest selection in the industry.

Click the following link (or enter part number in "SEARCH" on website) to obtain additional part information including price, inventory and certifications: Slide-On BMA Jack 2 Hole Flange to BNC Male Cable 60 Inch Length Using PE-SR402FLJ Coax PE3C4919-60

URL: https://www.pasternack.com/bma-jack-bnc-male-pe-sr402flj-cable-assembly-pe3c4919-60-p.aspx

The information contained in this document is accurate to the best of our knowledge and representative of the part described herein. It may be necessary to make modifications to the part and/or the documentation of the part, in order to implement improvements. Pasternack reserves the right to make such changes as required. Unless otherwise stated, all specifications are nominal. Pasternack does not make any representation or warranty regarding the suitability of the part described herein for any particular purpose, and Pasternack does not assume any liability arising out of the use of any part or documentation.

PE3C4919-60 CAD Drawing
Slide-On BMA Jack 2 Hole Flange to BNC Male Cable
60 Inch Length Using PE-SR402FLJ Coax

