

RF Cable Assemblies Technical Data Sheet

Configuration

- Connector 1: Slide-On BMA Plug Bulkhead
- Connector 2: SMA Male Right Angle
- Cable Type: PE-SR402FLJ

Features

- Max Frequency 10 GHz
- Shielding Effectivity > 100 dB
- 70% Phase Velocity
- FEP Jacket
- Good VSWR of 1.5:1
- Gold Plated BMA Contacts
- · Low Engagement Force BMA interface
- · In stock and ready to ship

Applications

Description

- · General Purpose
- Laboratory Use BMA Cable RF Backplanes
- Blind Mate BMA Test
- Rack and Panel
- Phased Array Interconnects
- High Speed Switching Networks

Pasternack's BMA cable assemblies using PE-SR402FLJ Coax are part of our full line of RF components available for sameday shipping. These BMA cable assemblies are designed to connect BMA system components, BMA racks, or BMA backplanes, delivering signal frequencies as high as 22 GHz. Our family of BMA cables can also be used to connect switching networks or phase-matched antenna arrays where low loss BMA interconnects are desired. If none of our standard options fit your application, you can specify your own custom BMA cable assembly using Pasternack's online Cable Creator.

Our BMA cable assembly datasheet specifications and drawing with dimensions are shown below in this PDF. Pasternack's broad catalog of RF, microwave and millimeter wave cable assemblies allow designers to configure and customize their signal connections however they like. Whether the need is to provide BMA cabling or blind mate rack connections, Pasternack has the right cable assemblies for the job. Pasternack can also expertly build your custom cable assemblies for you and ship same dav.

Click the following link (or enter part number in "SEARCH" on website) to obtain additional part information including price, inventory and certifications: Slide-On BMA Plug Bulkhead to SMA Male Right Angle Cable 60 Inch Length Using PE-SR-402FLJ Coax PE3C4909-60

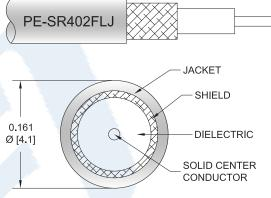
Pasternack Enterprises, Inc. • P.O. Box 16759, Irvine, CA 92623 Phone: (866) 727-8376 or (949) 261-1920 • Fax: (949) 261-7451 Sales@Pasternack.com • Techsupport@Pasternack.com

© 2018 Pasternack Enterprises All Rights Reserved





PE3C4909-60







RF Cable Assemblies Technical Data Sheet

PE3C4909-60

Electrical Specifications

Description	Minimum	Typical	Maximum	Units
Frequency Range	DC		10	GHz
VSWR		1.10	1.5:1	
Return Loss			15.56	dB
Velocity of Propagation		70		%
RF Shielding	100			dB
Group Delay		1.43 [4.69]		ns/ft [ns/m]
Capacitance		29 [95.14]		pF/ft [pF/m]

Specifications by Frequency

Description	F1	F2	F3	F4	F5	Units
Frequency	0.5	1	2.5	5	10	GHz
Insertion Loss (Typ.)	0.6	0.8	1.1	1.6	2.3	dB

Mechanical Specifications

Cable Assembly Length* Diameter

Cable

Cable Type Impedance Inner Conductor Type Inner Conductor Material and Plating Dielectric Type Number of Shields Shield Layer 1 Jacket Material Jacket Diameter

One Time Minimum Bend Radius Repeated Minimum Bend Radius

60 in [152.4 cm] 0.315 in [8 mm]

PE-SR402FLJ 50 Ohms Solid Copper Clad Steel, Silver PTFE 1 Tinned Copper Braid FEP, Black 0.161 in [4.09 mm]

0.315 in [8 mm] 1.575 in [40.01 mm]

Click the following link (or enter part number in "SEARCH" on website) to obtain additional part information including price, inventory and certifications: Slide-On BMA Plug Bulkhead to SMA Male Right Angle Cable 60 Inch Length Using PE-SR-402FLJ Coax PE3C4909-60

Pasternack Enterprises, Inc. • P.O. Box 16759, Irvine, CA 92623 **Phone:** (866) 727-8376 or (949) 261-1920 • **Fax:** (949) 261-7451 Sales@Pasternack.com • Techsupport@Pasternack.com

bales@rastemack.com a reensupport@rastemack.com





RF Cable Assemblies Technical Data Sheet

PE3C4909-60

Connectors

Description	Connector 1	Connector 2	
Туре	BMA Plug Bulkhead	SMA Male Right Angle	
Impedance	50 Ohms	50 Ohms	
Connection Method	Slide-On		
Contact Material and Plating	Bronze, Gold	Brass, Gold over Nickel	
Contact Plating Specification	51.18µ in. minimum		
Dielectric Type	PTFE	PTFE	
Outer Conductor Material and Plating	Brass, Tri-Metal		
Outer Conductor Plating Specification	78.74µ in. minimum		
Body Material and Plating	Brass, Tri-Metal	Brass, Gold over Nickel	
Body Plating Specification	78.74µ in. minimum		
Coupling Nut Material and Plating	Passivated Stain		
Hex Size	8 mm	16-May inch	
Torque		8 in-lbs [0.9 Nm]	

Mechanical Specification Notes:

*All cable assemblies have a length tolerance of 1.5% or ± 3/8", whichever is greater.

Compliance Certifications (see product page for current document)

Plotted and Other Data Notes:

Click the following link (or enter part number in "SEARCH" on website) to obtain additional part information including price, inventory and certifications: Slide-On BMA Plug Bulkhead to SMA Male Right Angle Cable 60 Inch Length Using PE-SR-402FLJ Coax PE3C4909-60

Pasternack Enterprises, Inc. • P.O. Box 16759, Irvine, CA 92623 **Phone:** (866) 727-8376 or (949) 261-1920 • **Fax:** (949) 261-7451 Sales@Pasternack.com • Techsupport@Pasternack.com

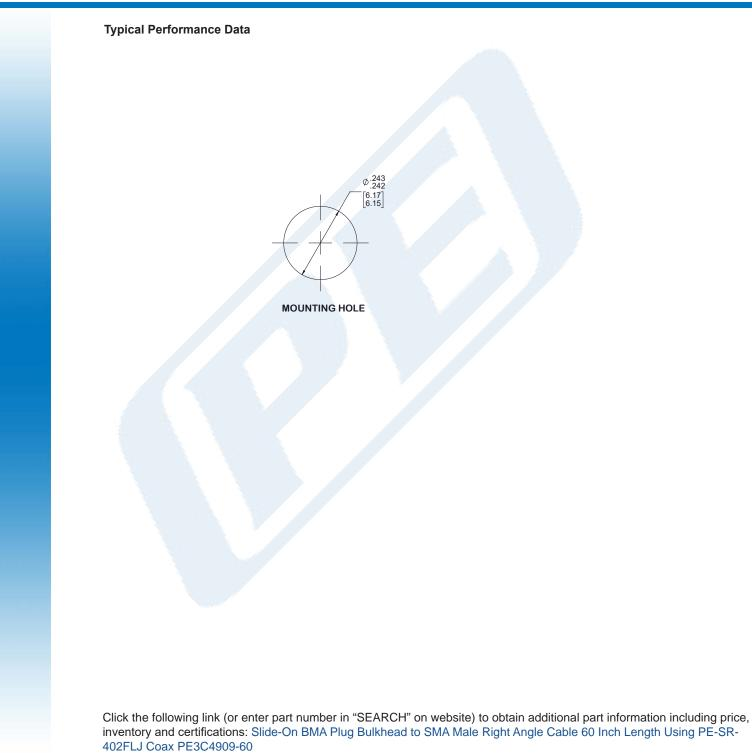


P/ WERLICK

PE3C4909-60

Slide-On BMA Plug Bulkhead to SMA Male Right Angle Cable 60 Inch Length Using PE-SR402FLJ Coax

RF Cable Assemblies Technical Data Sheet



Pasternack Enterprises, Inc. • P.O. Box 16759, Irvine, CA 92623 **Phone:** (866) 727-8376 or (949) 261-1920 • **Fax:** (949) 261-7451 Sales@Pasternack.com • Techsupport@Pasternack.com

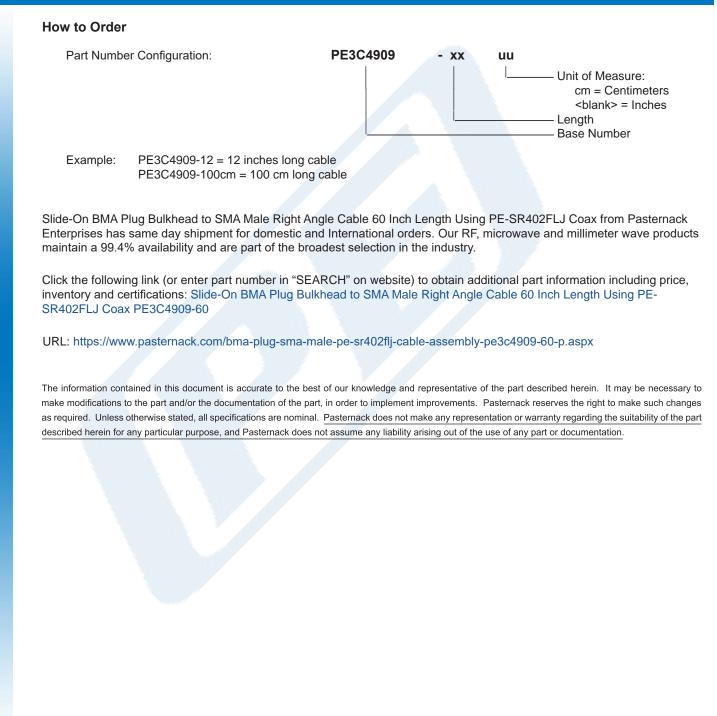
© 2018 Pasternack Enterprises All Rights Reserved





RF Cable Assemblies Technical Data Sheet

PE3C4909-60



Pasternack Enterprises, Inc. • P.O. Box 16759, Irvine, CA 92623 **Phone:** (866) 727-8376 or (949) 261-1920 • **Fax:** (949) 261-7451 Sales@Pasternack.com • Techsupport@Pasternack.com PE3C4909-60 CAD Drawing Slide-On BMA Plug Bulkhead to SMA Male Right Angle Cable 60 Inch Length Using PE-SR402FLJ Coax

