



Configuration

- Connector 1: SSMC Plug Right Angle
- Connector 2: SSMC Jack Bulkhead
- Cable Type: RG178

Features

- SSMC Cable Assembly Max. Operating Frequency of 3 GHz
- Small SSMC cable connection form factor (50% smaller than SMA, radially)
- · Reliable threaded coupling
- In stock and ready to ship

Applications

- SSMC Cable General Purpose Test
- Data Acquisition Systems
- A/D Conversion Systems
- Ultra Wideband Digital Receivers
- Software defined radio (SDR)

Description

Pasternack's SSMC cable assemblies are part of our full line of RF components available for same-day shipping. These SSMC cable assemblies are designed to connect SSMC system components and test connections, delivering signal frequencies as high as 12.4 GHz. Our family of SSMC cables can also be used to connect SSMC ports on data acquisition systems, A/D modules or SSMC coax patch panels. If none of our standard options fit your application, you can specify your own custom SSMC cable assembly using Pasternack's online Cable Creator.

Our SSMC cable assembly datasheet specifications and drawing with dimensions are shown below in this PDF. Pasternack's broad catalog of RF, microwave and millimeter wave cable assemblies allow designers to configure and customize their signal connections however they like. Whether the need is to provide SSMC cabling for a data acquisition system, or simply create a custom cable assembly configuration, Pasternack has the right cable assemblies for the job. Pasternack can also expertly build your custom cable assemblies for you and ship same day.

Electrical Specifications


Description	Minimum	Typical	Maximum	Units
Frequency Range	DC		3	GHz
VSWR			1.5:1	
Velocity of Propagation		70		%
Capacitance		29.4 [96.46]		pF/ft [pF/m]
Operating Voltage (AC)			250	Vrms

Click the following link (or enter part number in "SEARCH" on website) to obtain additional part information including price, inventory and certifications: SSMC Plug Right Angle to SSMC Jack Bulkhead Cable 6 Inch Length Using RG178 Coax PE3C4458-6

Pasternack Enterprises, Inc. • P.O. Box 16759, Irvine, CA 92623 Phone: (866) 727-8376 or (949) 261-1920 • Fax: (949) 261-7451

Sales@Pasternack.com • Techsupport@Pasternack.com







PE3C4458-6



RF Cable Assemblies Technical Data Sheet



PE3C4458-6

Specifications by Frequency F4 Description **F1 F2** F3 F5 Units Frequency 0.4 1 3 GHz 0.1 Insertion Loss (Typ.) 0.27 0.37 0.43 0.6 dB **Mechanical Specifications Cable Assembly** Length* 6 in [152.4 mm] Diameter 0.156 in [3.96 mm] Cable Cable Type RG178 Impedance 50 Ohms Inner Conductor Type Stranded Inner Conductor Material and Plating Copper Clad Steel, Silver **Dielectric Type** PTFE Number of Shields 1 Shield Laver 1 Silver Plated Copper Braid Jacket Material FEP. Tan Jacket Diameter 0.072 in [1.83 mm] Repeated Minimum Bend Radius 0.4 in [10.16 mm]

Click the following link (or enter part number in "SEARCH" on website) to obtain additional part information including price, inventory and certifications: SSMC Plug Right Angle to SSMC Jack Bulkhead Cable 6 Inch Length Using RG178 Coax PE3C4458-6

Pasternack Enterprises, Inc. • P.O. Box 16759, Irvine, CA 92623 **Phone:** (866) 727-8376 or (949) 261-1920 • **Fax:** (949) 261-7451 **Sales@Pasternack.com** • Techsupport@Pasternack.com



ISO 9001 : 2008 Registered







PE3C4458-6

Connectors

Description	Connector 1	Connector 2 SSMC Jack Bulkhead	
Туре	SSMC Plug Right Angle		
Impedance	50 Ohms	50 Ohms	
Mating Cycles	500	500	
Contact Material and Plating	Beryllium Copper, Gold	Beryllium Copper, Gold	
Contact Plating Specification	MIL-G-45204	MIL-G-45204	
Dielectric Type	Teflon	Teflon	
Outer Conductor Material and Plating		Beryllium Copper, Gold	
Outer Conductor Plating Specification		MIL-G-45204	
Body Material and Plating	Brass, Gold	Beryllium Copper, Gold	
Body Plating Specification	MIL-G-45204	MIL-G-45204	
Coupling Nut Material and Plating	Beryllium Copper, Gold	Copper, Gold	
Coupling Nut Plating Specification	MIL-G-45204	-G-45204	
Torque	1.75 in-lbs [0.2 Nm]	1.75 in-lbs [0.2 Nm]	

Mechanical Specification Notes:

*All cable assemblies have a length tolerance of 1.5% or \pm 3/8", whichever is greater.

Environmental Specifications

Temperature Operating Range

-55 to +165 deg C

Compliance Certifications (see product page for current document)

Plotted and Other Data

Notes:

Click the following link (or enter part number in "SEARCH" on website) to obtain additional part information including price, inventory and certifications: SSMC Plug Right Angle to SSMC Jack Bulkhead Cable 6 Inch Length Using RG178 Coax PE3C4458-6

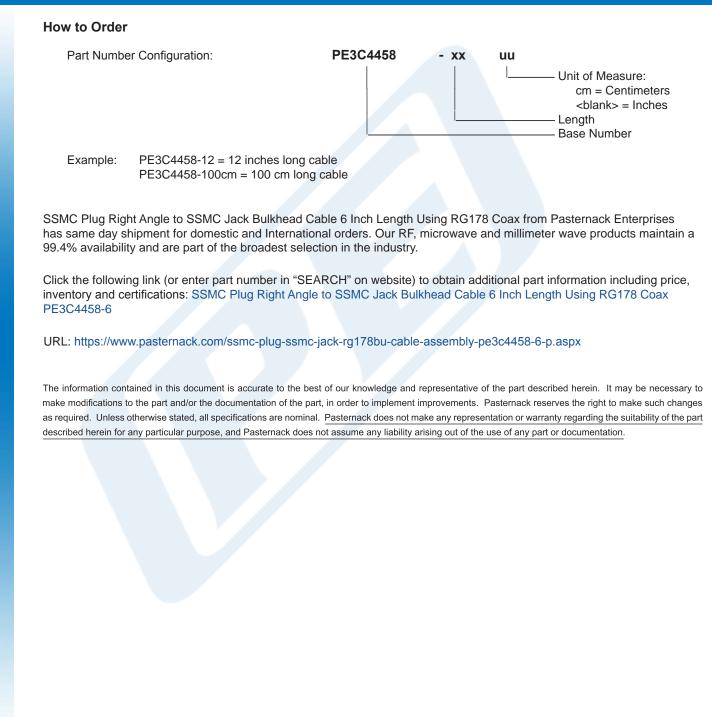
ISO 9001 : 2008 Registered






RF Cable Assemblies Technical Data Sheet

PE3C4458-6



Pasternack Enterprises, Inc. • P.O. Box 16759, Irvine, CA 92623 **Phone:** (866) 727-8376 or (949) 261-1920 • **Fax:** (949) 261-7451 **Sales@Pasternack.com** • Techsupport@Pasternack.com



PE3C4458-6 CAD Drawing SSMC Plug Right Angle to SSMC Jack Bulkhead Cable 6 Inch Length Using RG178 Coax

