



RF Cable Assemblies Technical Data Sheet

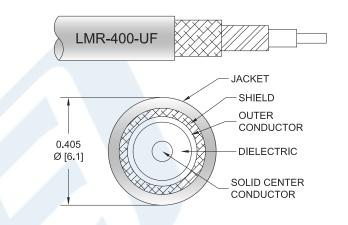
PE3C3643/HS-200CM

Configuration

- Connector 1: N Male
- Connector 2: N Male Right Angle
- Cable Type: LMR-400-UF

Features

- Max Frequency 5.8 GHz
- Shielding Effectivity > 90 dB
- 85% Phase Velocity
- · Double Shielded
- TPE Jacket



Applications

· General Purpose

· Laboratory Use

Description

Pasternack's PE3C3643/HS-200CM type N male to type N male right angle 200 cm cable using LMR-400-UF coax is part of our full line of RF components available for same-day shipping. Pasternack's flexible RF cable assemblies are ideal for applications where tight bends and flexure are required. This Pasternack type N to type N cable assembly has a male to male gender configuration with 50 ohm flexible LMR-400-UF coax. The PE3C3643/HS-200CM type N male to type N male cable assembly operates to 5.8 GHz. The right angle type N interface on the LMR-400-UF cable allows for easier connections in tight spaces. The double shielding of this Pasternack cable assembly provides excellent shielding effectiveness of better than 90 dB

Custom versions of most RF cable assemblies can be built and shipped same day. Custom cable assembly lengths can be obtained by specifying the desired length on the web site at time of order or by contacting a sales representative. Other available RF cable assembly value added services include connector orientation or clocking, heat shrink booting and custom labeling. RF testing can also be performed to document the electrical performance of your cable assembly.

Click the following link (or enter part number in "SEARCH" on website) to obtain additional part information including price, inventory and certifications: N Male to N Male Right Angle Cable 200 CM Length Using LMR-400-UF Coax with HeatShrink PE3C3643/HS-200CM

Pasternack Enterprises, Inc. • P.O. Box 16759, Irvine, CA 92623 **Phone:** (866) 727-8376 or (949) 261-1920 • **Fax:** (949) 261-7451





RF Cable Assemblies Technical Data Sheet

PE3C3643/HS-200CM

Electrical Specifications

| Description | Minimum | Typical | Maximum | Units |
|-------------------------------|---------|---|-------------------------|-----------------|
| Frequency Range | DC | | 5.8 | GHz |
| VSWR | | | 1.4:1 | |
| Velocity of Propagation | | 85 | | % |
| RF Shielding | 90 | $\Delta \Delta $ | | dB |
| Group Delay | | 1.2 [3.94] | | ns/ft [ns/m] |
| Capacitance | | 23.9 [78.41] | | pF/ft [pF/m] |
| Inductance | | 0.06 [0.2] | | uH/ft [uH/m] |
| DC Resistance Inner Conductor | | 1.07 [3.51] | () () () () () () | Ω/1000ft [Ω/Km] |
| DC Resistance Outer Conductor | | 1.65 [5.41] | | Ω/1000ft [Ω/Km] |
| Jacket Spark | | | 8,000 | Vrms |

Specifications by Frequency

| Description | F1 | F2 | F3 | F4 | F5 | Units |
|-----------------------|------|------|------|------|------|-------|
| Frequency | 0.25 | 0.5 | 1 | 2.5 | 5.8 | GHz |
| Insertion Loss (Max.) | 0.46 | 0.52 | 0.62 | 0.82 | 1.14 | dB |

Mechanical Specifications

Cable Assembly

Length* 78.74 in [200 cm]
Diameter 0.8 in [20.32 mm]

Cable

Cable Type LMR-400-UF Impedance 50 Ohms Inner Conductor Type Stranded Inner Conductor Material and Plating Copper Dielectric Type PE (F) Number of Shields Shield Layer 1 Aluminum Tape Shield Layer 2 **Tinned Copper Braid** Jacket Material TPE, Black Jacket Diameter 0.405 in [10.29 mm] One Time Minimum Bend Radius 1 in [25.4 mm]

Repeated Minimum Bend Radius

1 in [25.4 mm]
4 in [101.6 mm]

Click the following link (or enter part number in "SEARCH" on website) to obtain additional part information including price, inventory and certifications: N Male to N Male Right Angle Cable 200 CM Length Using LMR-400-UF Coax with HeatShrink PE3C3643/HS-200CM

Pasternack Enterprises, Inc. • P.O. Box 16759, Irvine, CA 92623 **Phone:** (866) 727-8376 or (949) 261-1920 • **Fax:** (949) 261-7451

Sales@Pasternack.com • Techsupport@Pasternack.com





RF Cable Assemblies Technical Data Sheet

PE3C3643/HS-200CM

Bending Moment Flat Plate Crush Tensile Strength 0.38 lbs-ft [0.52 N-m] 20 lbs/in [0.36 Kg/mm] 160 lbs [72.57 Kg]

Connectors

| Description | Connector 1 | Connector 2 | |
|------------------------------------|-------------------|---------------------|--|
| Туре | N Male | N Male Right Angle | |
| Impedance | 50 Ohms | 50 Ohms | |
| Mating Cycles | | 500 | |
| Contact Material and Plating | Brass, Gold | Brass, Gold | |
| Contact Plating Specification | 50 μ in. minimum | | |
| Dielectric Type | PTFE | Teflon | |
| Body Material and Plating | Brass, Tri-Metal | Brass, Tri-Metal | |
| Body Plating Specification | 150 μ in. minimum | | |
| Coupling Nut Material and Plating | Brass, Tri-Metal | Brass, Tri-Metal | |
| Coupling Nut Plating Specification | 150 μ in. minimum | | |
| Hex Size | 13/16 inch | 13/16 inch | |
| Torque | | 30 in-lbs [3.39 Nm] | |

Mechanical Specification Notes:

Environmental Specifications

Temperature

Operating Range

-40 to +85 deg C

Compliance Certifications (see product page for current document)

Plotted and Other Data

Notes:

Click the following link (or enter part number in "SEARCH" on website) to obtain additional part information including price, inventory and certifications: N Male to N Male Right Angle Cable 200 CM Length Using LMR-400-UF Coax with HeatShrink PE3C3643/HS-200CM

Pasternack Enterprises, Inc. • P.O. Box 16759, Irvine, CA 92623 **Phone:** (866) 727-8376 or (949) 261-1920 • **Fax:** (949) 261-7451

Sales@Pasternack.com • Techsupport@Pasternack.com

^{*}All cable assemblies have a length tolerance of 1.5% or ± 3/8", whichever is greater.

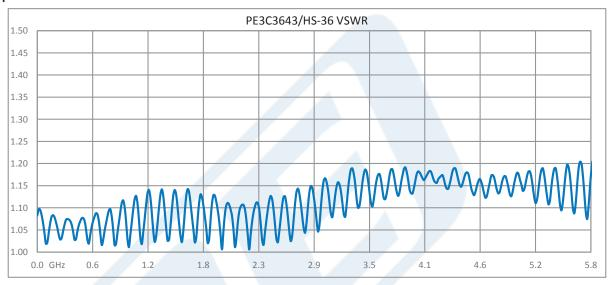


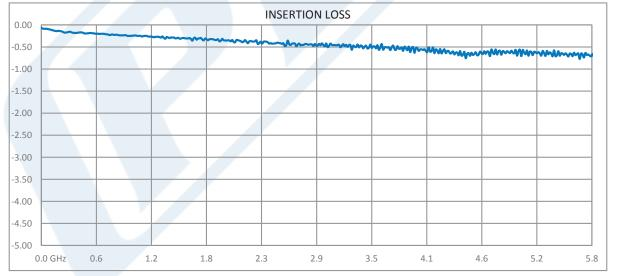


RF Cable Assemblies Technical Data Sheet

PE3C3643/HS-200CM

Typical Performance Data





Click the following link (or enter part number in "SEARCH" on website) to obtain additional part information including price, inventory and certifications: N Male to N Male Right Angle Cable 200 CM Length Using LMR-400-UF Coax with HeatShrink PE3C3643/HS-200CM

Pasternack Enterprises, Inc. • P.O. Box 16759, Irvine, CA 92623 **Phone:** (866) 727-8376 or (949) 261-1920 • **Fax:** (949) 261-7451





RF Cable Assemblies Technical Data Sheet

PE3C3643/HS-200CM

How to Order



Example: PE3C3643/HS-12 = 12 inches long cable PE3C3643/HS-100cm = 100 cm long cable

N Male to N Male Right Angle Cable 200 CM Length Using LMR-400-UF Coax with HeatShrink from Pasternack Enterprises has same day shipment for domestic and International orders. Our RF, microwave and millimeter wave products maintain a 99.4% availability and are part of the broadest selection in the industry.

Click the following link (or enter part number in "SEARCH" on website) to obtain additional part information including price, inventory and certifications: N Male to N Male Right Angle Cable 200 CM Length Using LMR-400-UF Coax with HeatShrink PE3C3643/HS-200CM

URL: https://www.pasternack.com/n-male-n-male-lmr400uf-cable-assembly-pe3c3643-hs-200cm-p.aspx

The information contained in this document is accurate to the best of our knowledge and representative of the part described herein. It may be necessary to make modifications to the part and/or the documentation of the part, in order to implement improvements. Pasternack reserves the right to make such changes as required. Unless otherwise stated, all specifications are nominal. Pasternack does not make any representation or warranty regarding the suitability of the part described herein for any particular purpose, and Pasternack does not assume any liability arising out of the use of any part or documentation.

Pasternack Enterprises, Inc. • P.O. Box 16759, Irvine, CA 92623 **Phone:** (866) 727-8376 or (949) 261-1920 • **Fax:** (949) 261-7451

PE3C3643/HS-200CM CAD Drawing N Male to N Male Right Angle Cable 200 CM Length Using LMR-400-UF Coax with HeatShrink

