

SMA Male Right Angle to N Female Bulkhead Low Loss Test Cable 100 cm Length Using PE-P300LL Coax, RoHS



RF Cable Assemblies Technical Data Sheet

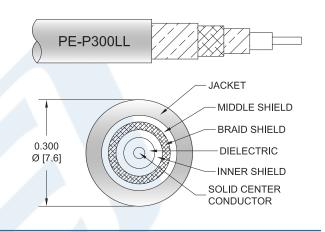
PE3C3245-100CM

Configuration

- Connector 1: SMA Male Right Angle
- Connector 2: N Female Bulkhead
- Cable Type: PE-P300LL

Features

- 83% Velocity of Propagation
- Shielding effectiveness > 95 dB
- Maximum VSWR is < 1.40:1 to 18 GHz
- Minimum Bend Radius of 1.5 inches
- Operating Temperature range of -55 to +125 °C
- ROHS Compliant
- · Same day shipment of custom lengths
- 100% Continuity and RF tested



Description

The PE3C3245 high performance test cable's 0.3 inch diameter and 83% phase velocity offer very low loss performance up to 18 GHz. The durable stainless steel connectors and FEP jacket provide a cost effective design ideal for test environments where a rugged cable assembly is required. The series is offered with Type N, TNC, and SMA connectors all rated to 18 GHz. A heavy Duty boot provides improved strain relief and adds to the durability of the cable assemblies. These cable assemblies are built using a double shielded flexible cable, providing excellent shielding effectiveness of greater than 95 dB. All PE3C3245 cable assemblies are 100% Continuity and RF tested to published specifications. Custom lengths are built to order and shipped same day.

Electrical Specifications

Description	Minimum	Typical	Maximum	Units
Frequency Range	DC		18	GHz
VSWR			1.4:1	
Velocity of Propagation		83		%
RF Shielding	95			dB
Capacitance		25 [82.02]		pF/ft [pF/m]

Click the following link (or enter part number in "SEARCH" on website) to obtain additional part information including price, inventory and certifications: SMA Male Right Angle to N Female Bulkhead Low Loss Test Cable 100 cm Length Using PE-P300LL Coax, RoHS PE3C3245-100CM

Pasternack Enterprises, Inc. • P.O. Box 16759, Irvine, CA 92623 Phone: (866) 727-8376 or (949) 261-1920 • Fax: (949) 261-7451



Sales@Pasternack.com • Techsupport@Pasternack.com



SMA Male Right Angle to N Female Bulkhead Low Loss Test Cable 100 cm Length Using PE-P300LL Coax, RoHS



RF Cable Assemblies Technical Data Sheet

PE3C3245-100CM

Specifications by Frequency

Description	F1	F2	F3	F4	F5	Units
Frequency	1	2	4.5	9	18	GHz
Insertion Loss (Max.)	0.4	0.46	0.58	0.78	1.03	dB
Insertion Loss (Typ.)	0.36	0.42	0.52	0.68	0.9	dB
Power Handling (Max.)	1,800	1,200	900	650	400	Watts

Mechanical Specifications

Cable Assembly Length* Diameter

Weight

Cable

Cable Type Impedance Inner Conductor Type Inner Conductor Material and Plating Dielectric Type Number of Shields Shield Layer 1 Shield Layer 2 Shield Layer 3 Jacket Material Jacket Diameter

Repeated Minimum Bend Radius

39.37 in [100 cm] 0.875 in [22.23 mm]

3.273 lbs [1.48 Kg]

PE-P300LL 50 Ohms Solid Copper, Silver PTFE 3 Silver Plated Copper Tape Aluminum Polyester Silver Plated Copper Wire FEP, Green 0.3 in [7.62 mm]

1.5 in [38.1 mm]

Click the following link (or enter part number in "SEARCH" on website) to obtain additional part information including price, inventory and certifications: SMA Male Right Angle to N Female Bulkhead Low Loss Test Cable 100 cm Length Using PE-P300LL Coax, RoHS PE3C3245-100CM

Pasternack Enterprises, Inc. • P.O. Box 16759, Irvine, CA 92623 Phone: (866) 727-8376 or (949) 261-1920 • Fax: (949) 261-7451

ISO 9001 : 2008 Registered

Sales@Pasternack.com • Techsupport@Pasternack.com



SMA Male Right Angle to N Female Bulkhead Low Loss Test Cable 100 cm Length Using PE-P300LL Coax, RoHS

RF Cable Assemblies Technical Data Sheet

PARTITION ERNAND

PE3C3245-100CM

Connectors

Description	Connector 1	Connector 2		
Туре	SMA Male Right Angle	N Female Bulkhead		
Specification	MIL-STD-348	MIL-STD-348		
Impedance	50 Ohms	50 Ohms		
Mating Cycles		500		
Contact Material and Plating	Beryllium Copper, Gold	Beryllium Copper, Gold over Nick		
Contact Plating Specification	ASTM-B488 50µ In.	50 µin minimum		
Dielectric Type	PTFE	PEI		
Outer Conductor Material and Plating		Passivated Stainless Steel		
Outer Conductor Plating Specification		SAE-AMS-2700		
Body Material and Plating	Passivated Stainless Steel	Passivated Stainless Steel		
Body Plating Specification	SAE-AMS-2700	SAE-AMS-2700		
Coupling Nut Material and Plating	Passivated Stainless Steel			
Coupling Nut Plating Specification	SAE-AMS-2700			
Hex Size	5/16 Inch			
Torque	8 in-lbs [0.9 Nm]	20 in-lbs [2.26 Nm]		

Mechanical Specification Notes:

*All cable assemblies have a length tolerance of 1.5% or $\pm 3/8$ ", whichever is greater.

Environmental Specifications

Temperature

Operating Range

-55 to +165 deg C

Compliance Certifications (see product page for current document)

Plotted and Other Data

Notes:

Click the following link (or enter part number in "SEARCH" on website) to obtain additional part information including price, inventory and certifications: SMA Male Right Angle to N Female Bulkhead Low Loss Test Cable 100 cm Length Using PE-P300LL Coax, RoHS PE3C3245-100CM

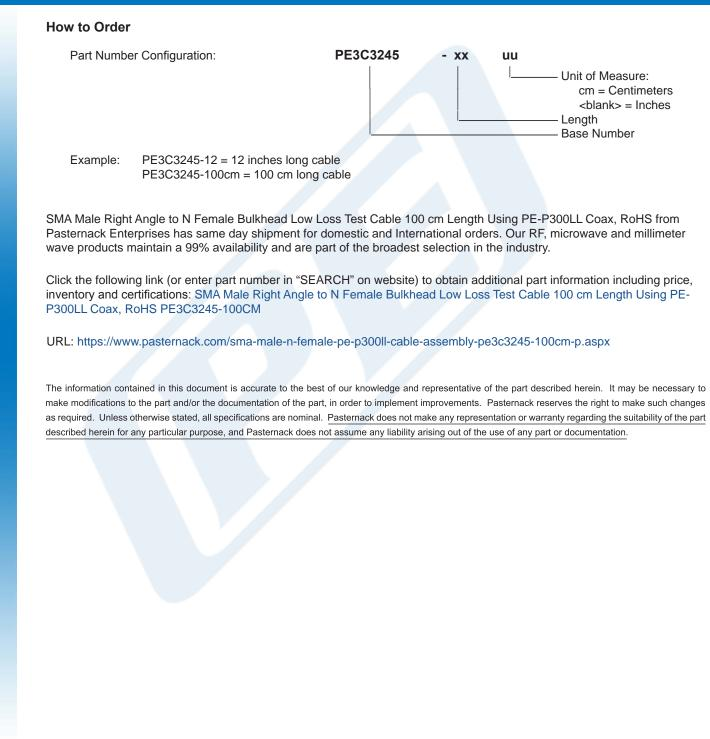




SMA Male Right Angle to N Female Bulkhead Low Loss Test Cable 100 cm Length Using PE-P300LL Coax, RoHS

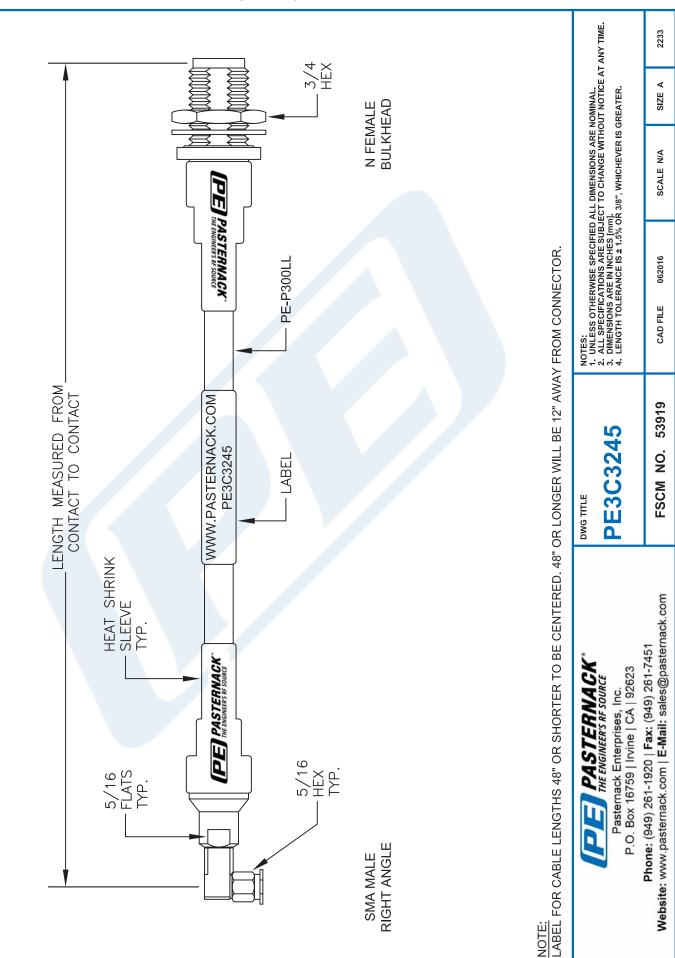
RF Cable Assemblies Technical Data Sheet

PE3C3245-100CM



Pasternack Enterprises, Inc. • P.O. Box 16759, Irvine, CA 92623 Phone: (866) 727-8376 or (949) 261-1920 • Fax: (949) 261-7451





Cable 100 cm Length Using PE-P300LL Coax, RoHS

© 2016 Pasternack Enterprises All Rights Reserved