



RF Cable Assemblies Technical Data Sheet

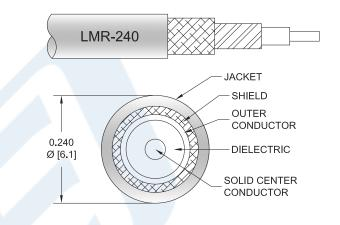
PE3C1830-200CM

Configuration

Connector 1: SMA MaleConnector 2: BNC MaleCable Type: LMR-240

Features

- Max Frequency 4 GHz
- Shielding Effectivity > 90 dB
- 84% Phase Velocity
- · Double Shielded
- PE Jacket



Applications

· General Purpose

· Laboratory Use

Description

Pasternack's PE3C1830-200CM SMA male to BNC male 200 cm cable using LMR-240 coax is part of our full line of RF components available for same-day shipping. Pasternack's flexible RF cable assemblies are ideal for applications where tight bends and flexure are required. This Pasternack SMA to BNC cable assembly has a male to male gender configuration with 50 ohm flexible LMR-240 coax. The PE3C1830-200CM SMA male to BNC male cable assembly operates to 4 GHz. The double shielding of this Pasternack cable assembly provides excellent shielding effectiveness of better than 90 dB.

Custom versions of most RF cable assemblies can be built and shipped same day. Custom cable assembly lengths can be obtained by specifying the desired length on the web site at time of order or by contacting a sales representative. Other available RF cable assembly value added services include connector orientation or clocking, heat shrink booting and custom labeling. RF testing can also be performed to document the electrical performance of your cable assembly.

Click the following link (or enter part number in "SEARCH" on website) to obtain additional part information including price, inventory and certifications: SMA Male to BNC Male Cable 200 CM Length Using LMR-240 Coax PE3C1830-200CM

Pasternack Enterprises, Inc. • P.O. Box 16759, Irvine, CA 92623 **Phone:** (866) 727-8376 or (949) 261-1920 • **Fax:** (949) 261-7451

Sales@Pasternack.com • Techsupport@Pasternack.com





RF Cable Assemblies Technical Data Sheet

PE3C1830-200CM

Electrical Specifications

Description	Minimum	Typical	Maximum	Units
Frequency Range	DC		4	GHz
VSWR		1.45:1		
Velocity of Propagation		84		%
RF Shielding	90			dB
Group Delay		1.21 [3.97]		ns/ft [ns/m]
Capacitance		24.2 [79.4]		pF/ft [pF/m]
Inductance		0.06 [0.2]		uH/ft [uH/m]
DC Resistance Inner Conductor		3.2 [10.5]		Ω/1000ft [Ω/Km]
DC Resistance Outer Conductor		3.89 [12.76]		Ω/1000ft [Ω/Km]
Jacket Spark			5,000	Vrms

Specifications by Frequency

Description	F1	F2	F3	F4	F5	Units
Frequency	0.1	0.25	0.5	1	4	GHz
Insertion Loss (Max.)	0.33	0.46	0.59	0.72	1.25	dB

Electrical Specification Notes:

The Insertion Loss data above is based on the performance specifications of the coax used in this assembly. The Insertion Loss includes an estimated insertion loss of 0.2dB of connector loss.

Mechanical Specifications

Cable Assembly

Length* 78.74 in [200 cm] Diameter 0.58 in [14.73 mm]

Cable

Cable Type LMR-240 Impedance 50 Ohms Inner Conductor Type Solid Inner Conductor Material and Plating Copper Dielectric Type PE(F) Number of Shields

Shield Layer 1 Aluminum Tape Shield Layer 2 **Tinned Copper Braid Jacket Material** PE, Black

Jacket Diameter 0.24 in [6.1 mm]

Click the following link (or enter part number in "SEARCH" on website) to obtain additional part information including price, inventory and certifications: SMA Male to BNC Male Cable 200 CM Length Using LMR-240 Coax PE3C1830-200CM

Pasternack Enterprises, Inc. • P.O. Box 16759, Irvine, CA 92623 **Phone:** (866) 727-8376 or (949) 261-1920 • Fax: (949) 261-7451

Sales@Pasternack.com • Techsupport@Pasternack.com





RF Cable Assemblies Technical Data Sheet

PE3C1830-200CM

One Time Minimum Bend Radius Repeated Minimum Bend Radius Bending Moment Flat Plate Crush Tensile Strength 0.75 in [19.05 mm] 2.5 in [63.5 mm] 0.25 lbs-ft [0.34 N-m] 20 lbs/in [0.36 Kg/mm] 80 lbs [36.29 Kg]

Connectors

Description	Connector 1	Connector 2	
Туре	SMA Male	BNC Male	
Specification	MIL-STD-348	MIL-STD-348	
Impedance	50 Ohms	50 Ohms	
Contact Material and Plating	Beryllium Copper, Gold	Brass, Gold	
Contact Plating Specification	ASTM B488		
Dielectric Type	Teflon	PTFE	
Body Material and Plating	Passivated Stainless Steel	Brass, Nickel	
Body Plating Specification	SAE-AMS-2700		
Coupling Nut Material and Plating	Passivated Stainless Steel	Brass, Nickel	
Coupling Nut Plating Specification	SAE-AMS-2700		

Mechanical Specification Notes:

Compliance Certifications (see product page for current document)

Plotted and Other Data

Notes:

Click the following link (or enter part number in "SEARCH" on website) to obtain additional part information including price, inventory and certifications: SMA Male to BNC Male Cable 200 CM Length Using LMR-240 Coax PE3C1830-200CM

^{*}All cable assemblies have a length tolerance of 1.5% or ± 3/8", whichever is greater.

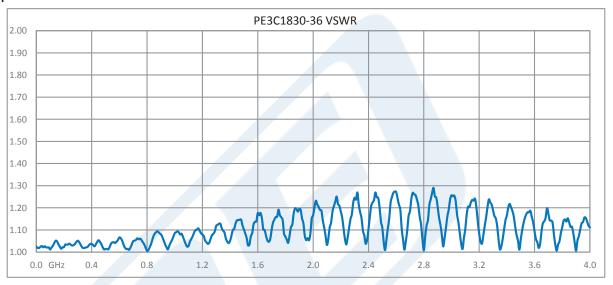




RF Cable Assemblies Technical Data Sheet

PE3C1830-200CM

Typical Performance Data



Click the following link (or enter part number in "SEARCH" on website) to obtain additional part information including price, inventory and certifications: SMA Male to BNC Male Cable 200 CM Length Using LMR-240 Coax PE3C1830-200CM

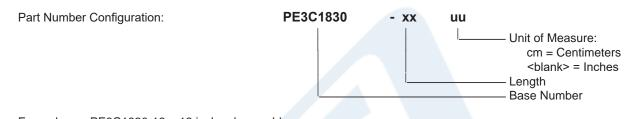




RF Cable Assemblies Technical Data Sheet

PE3C1830-200CM

How to Order



Example: PE3C1830-12 = 12 inches long cable PE3C1830-100cm = 100 cm long cable

SMA Male to BNC Male Cable 200 CM Length Using LMR-240 Coax from Pasternack Enterprises has same day shipment for domestic and International orders. Our RF, microwave and millimeter wave products maintain a 99.4% availability and are part of the broadest selection in the industry.

Click the following link (or enter part number in "SEARCH" on website) to obtain additional part information including price, inventory and certifications: SMA Male to BNC Male Cable 200 CM Length Using LMR-240 Coax PE3C1830-200CM

URL: https://www.pasternack.com/sma-male-bnc-male-lmr240-cable-assembly-pe3c1830-200cm-p.aspx

The information contained in this document is accurate to the best of our knowledge and representative of the part described herein. It may be necessary to make modifications to the part and/or the documentation of the part, in order to implement improvements. Pasternack reserves the right to make such changes as required. Unless otherwise stated, all specifications are nominal. Pasternack does not make any representation or warranty regarding the suitability of the part described herein for any particular purpose, and Pasternack does not assume any liability arising out of the use of any part or documentation.

Pasternack Enterprises, Inc. • P.O. Box 16759, Irvine, CA 92623 **Phone:** (866) 727-8376 or (949) 261-1920 • **Fax:** (949) 261-7451

PE3C1830-200CM CAD DrawingSMA Male to BNC Male Cable 200 CM Length Using LMR-240 Coax

