



## **RF Cable Assemblies Technical Data Sheet**

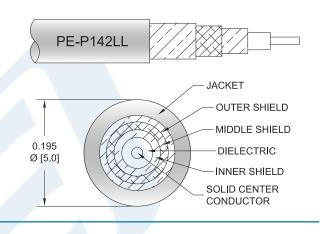
## PE3C1179-50CM

## Configuration

- Connector 1: SMA Male Right Angle
- Connector 2: TNC Male
- Cable Type: PE-P142LL

### Features

- 83% Velocity of Propagation
- Shielding effectiveness > 95 dB
- Maximum VSWR is < 1.45:1 to 18 GHz
- Minimum Bend Radius of 1 Inch
- Operating Temperature range of -55 to +125°C
- ROHS and REACH Compliant
- · Same day shipment of customs lengths



### Description

The PE3C1179 series high performance test cable's 0.195 inch diameter and 83% phase velocity offer very low loss performance up to 18 GHz. The durable stainless steel connectors and FEP jacket provide a cost effective design ideal for test environments where a rugged cable assembly is required. The series is offered with Type N, TNC, and SMA connectors all rated to 18 GHz. A heavy duty boot provides improved strain relief and adds to the durability of the cable assemblies. These cable assemblies are built using a double shielded flexible cable, providing excellent shielding effectiveness of greater than 95 dB. All PE3C1179 cable assemblies are 100% Continuity, Hi-POT, and RF tested to published specifications. Custom lengths are built to order and shipped same day

### **Electrical Specifications**

Description	Minimum	Typical	Maximum	Units
Frequency Range	DC		18	GHz
VSWR			1.45:1	
Return Loss	14.72			dB
Velocity of Propagation		83		%
RF Shielding	95			dB
Capacitance	7	25 [82.02]		pF/ft [pF/m]

Click the following link (or enter part number in "SEARCH" on website) to obtain additional part information including price, inventory and certifications: SMA Male Right Angle to TNC Male Low Loss Cable 50 cm Length Using PE-P142LL Coax, RoHS PE3C1179-50CM

ISO 9001 : 2008 Registered

Pasternack Enterprises, Inc. • P.O. Box 16759, Irvine, CA 92623 Phone: (866) 727-8376 or (949) 261-1920 • Fax: (949) 261-7451

Sales@Pasternack.com • Techsupport@Pasternack.com



## **RF Cable Assemblies Technical Data Sheet**



## PE3C1179-50CM

### **Specifications by Frequency**

Description	F1	F2	F3	F4	F5	Units
Frequency	1	2	4.5	9	18	GHz
Insertion Loss (Max.)	0.58	0.64	0.74	0.88	1.06	dB
Insertion Loss (Typ.)	0.53	0.58	0.67	0.78	0.94	dB

### **Mechanical Specifications**

Cable Assembly Length Diameter

#### Cable

Cable Type Impedance Inner Conductor Type Inner Conductor Material and Plating Dielectric Type Number of Shields Shield Layer 1 Shield Layer 2 Shield Layer 3 Jacket Material Jacket Diameter

One Time Minimum Bend Radius

19.69 in [500.13 mm] 0.63 in [16 mm]

PE-P142LL 50 Ohms Solid Copper, Silver PTFE 3 Silver Plated Copper Tape Aluminum Polyester Silver Plated Copper Wire FEP, Green 0.195 in [4.95 mm]

1 in [25.4 mm]

Click the following link (or enter part number in "SEARCH" on website) to obtain additional part information including price, inventory and certifications: SMA Male Right Angle to TNC Male Low Loss Cable 50 cm Length Using PE-P142LL Coax, RoHS PE3C1179-50CM

Pasternack Enterprises, Inc. • P.O. Box 16759, Irvine, CA 92623 Phone: (866) 727-8376 or (949) 261-1920 • Fax: (949) 261-7451



Sales@Pasternack.com • Techsupport@Pasternack.com





## **RF Cable Assemblies Technical Data Sheet**

## PE3C1179-50CM

#### Connectors

Description	Connector 1	Connector 2	
Туре	SMA Male Right Angle	TNC Male	
Specification	MIL-PRF-39012	MIL-STD-348	
Impedance	50 Ohms	50 Ohms	
Contact Material and Plating	Beryllium Copper, Gold	Beryllium Copper, Gold	
Contact Plating Specification	ASTM-B488, 50µ In. Minimum	ASTM-B488, 50µ In. Minimu	
Dielectric Type	PTFE	PEI	
Outer Conductor Material and Plating	Passivated Stainless Steel	Passivated Stainless Steel	
Outer Conductor Plating Specification	SAE-AMS-2700	SAE-AMS-2701	
Coupling Nut Material and Plating	Passivated Stainless Steel	Passivated Stainless Steel	
Coupling Nut Plating Specification	SAE-AMS-2700	SAE-AMS-2701	
Hex Size	5/16 Inch	9/16 Inch	
Torque	8 in-lbs [0.9 Nm]		
Body Material and Plating	Passivated Stainless Steel	Passivated Stainless Steel	
Body Plating Specification	SAE-AMS-2700	SAE-AMS-2701	

### **Environmental Specifications**

Temperature Operating Range

-55 to +125 deg C

### Compliance Certifications (visit www.Pasternack.com for current document)

RoHS Compliant REACH Compliant Yes 12/17/2015

### Plotted and Other Data

Notes:

• Values at 25°C, sea level.

Click the following link (or enter part number in "SEARCH" on website) to obtain additional part information including price, inventory and certifications: SMA Male Right Angle to TNC Male Low Loss Cable 50 cm Length Using PE-P142LL Coax, RoHS PE3C1179-50CM

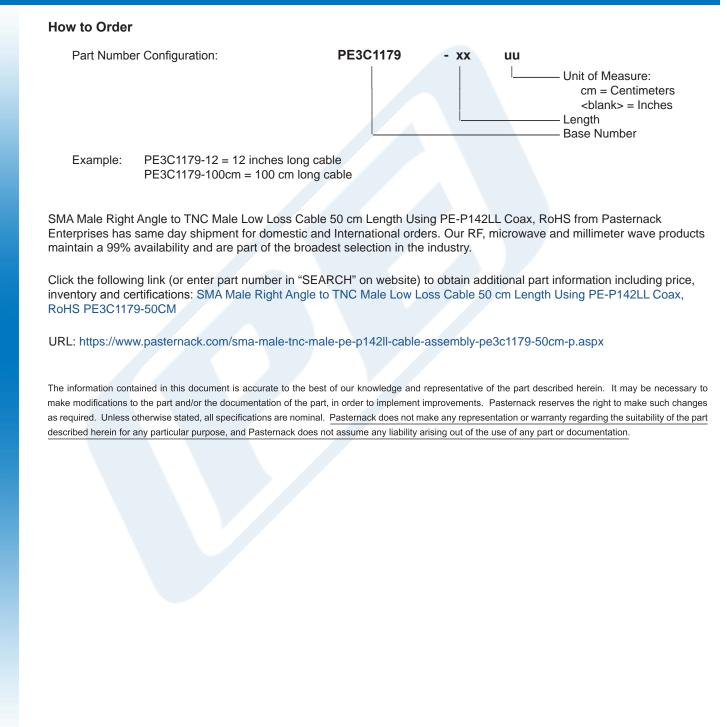
ISO 9001 : 2008 Registered





## **RF** Cable Assemblies Technical Data Sheet

## PE3C1179-50CM

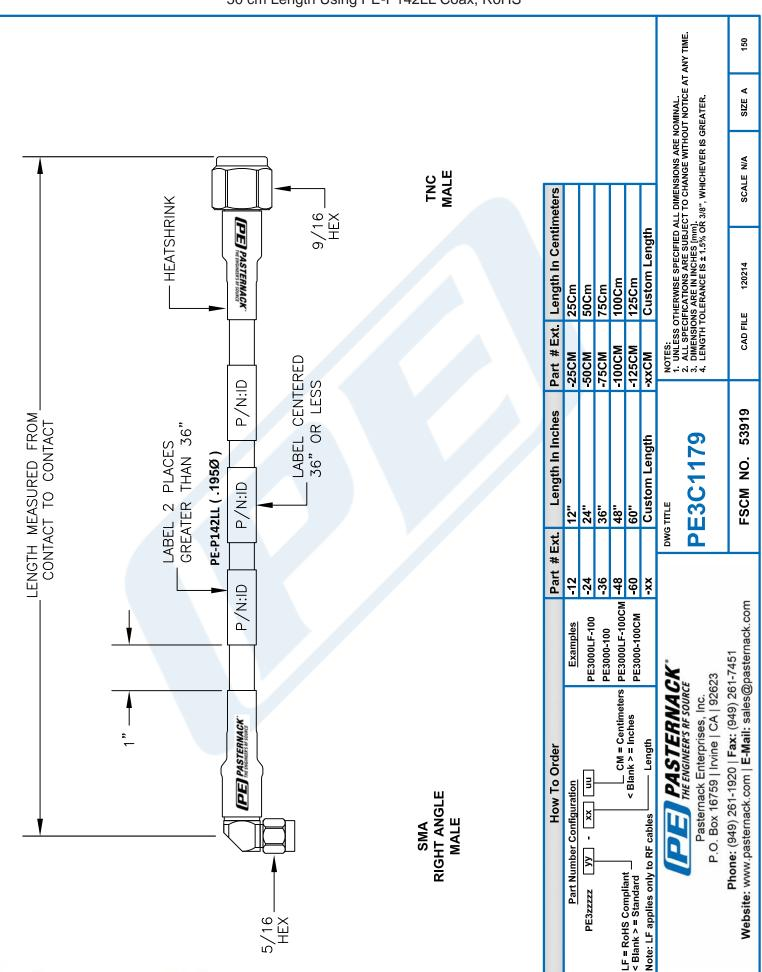


Pasternack Enterprises, Inc. • P.O. Box 16759, Irvine, CA 92623 Phone: (866) 727-8376 or (949) 261-1920 • Fax: (949) 261-7451



© 2016 Pasternack Enterprises All Rights Reserved

Sales@Pasternack.com • Techsupport@Pasternack.com



## PE3C1179-50CM CAD Drawing

SMA Male Right Angle to TNC Male Low Loss Cable 50 cm Length Using PE-P142LL Coax, RoHS