



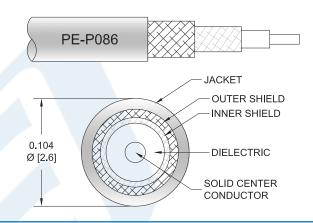
RF Cable Assemblies Technical Data Sheet

PE3C0747LF-48

Configuration

Connector 1: 2.4mm MaleConnector 2: 2.92mm Male

• Cable Type: PE-P086



Electrical Specifications

Minimum	Typical	Maximum	Units
			GHz
		1.4:1	
		1.9	dB
	70		%
110			dB
	29.4 [96.46]		pF/ft [pF/m]
	Minimum DC	70 110	DC 40 1.4:1 1.9 70

Specifications by Frequency

Description	F1	F2	F3	F4	F5	Units
Frequency	2.5	5	10	20	40	GHz
Insertion Loss (Max.)	1.47	2.22	3.27	5.64	7.43	dB
Insertion Loss (Typ.)	1.35	2.02	2.99	4.44	6.63	dB
VSWR (Max.)	1.3:1	1.3:1	1.3:1	1.3:1	1.4:1	

Click the following link (or enter part number in "SEARCH" on website) to obtain additional part information including price, inventory and certifications: 2.4mm Male to 2.92mm Male Cable 48 Inch Length Using PE-P086 Coax, LF Solder, RoHS PE3C0747LF-48







RF Cable Assemblies Technical Data Sheet

PE3C0747LF-48

Mechanical Specifications

Cable Assembly

Length* 48 in [121.92 cm]
Diameter 0.312 in [7.92 mm]

Cable

Cable Type PE-P086
Impedance 50 Ohms
Inner Conductor Type Solid

Inner Conductor Material and Plating Copper Clad Steel, Silver Dielectric Type PTFE

Dielectric Type
Number of Shields

Shield Layer 1 Silver Plated Copper Tape
Shield Layer 2 Silver Plated Copper Braid
Jacket Material FEP, Blue

One Time Minimum Bend Radius 0.4 in [10.16 mm]

Repeated Minimum Bend Radius

Connectors

Jacket Diameter

Description	Connector 1	Connector 2	
Туре	2.4mm Male	2.92mm Male	
Impedance	50 Ohms	50 Ohms	
Contact Material and Plating	Gold		
Dielectric Type	PPO		
Body Material and Plating	Passivated Stainless Steel		
Coupling Nut Material and Plating	Passivated Stainless Steel		
Hex Size	5/16 in.	5/16 Inch	
Torque	8 in-lbs [0.9 Nm]		

0.104 in [2.64 mm]

1.6 in [40.64 mm]

Mechanical Specification Notes:

Environmental Specifications

Temperature

Operating Range -55 to +200 deg C

Click the following link (or enter part number in "SEARCH" on website) to obtain additional part information including price, inventory and certifications: 2.4mm Male to 2.92mm Male Cable 48 Inch Length Using PE-P086 Coax, LF Solder, RoHS PE3C0747LF-48



^{*}All cable assemblies have a length tolerance of 1.5% or ± 3/8", whichever is greater.





RF Cable Assemblies Technical Data Sheet

PE3C0747LF-48

Compliance Certifications (see product page for current document)

Plotted and Other Data

Notes:

• Values at 25°C, sea level.

Click the following link (or enter part number in "SEARCH" on website) to obtain additional part information including price, inventory and certifications: 2.4mm Male to 2.92mm Male Cable 48 Inch Length Using PE-P086 Coax, LF Solder, RoHS PE3C0747LF-48



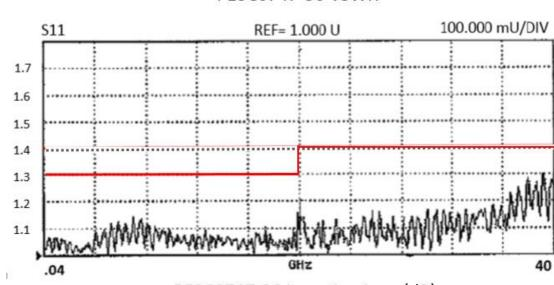




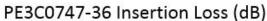
RF Cable Assemblies Technical Data Sheet

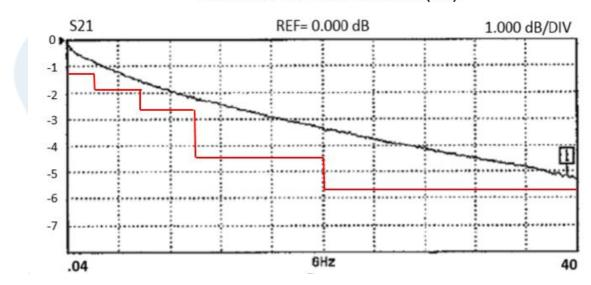
PE3C0747LF-48





PE3C0747-36 VSWR





Click the following link (or enter part number in "SEARCH" on website) to obtain additional part information including price, inventory and certifications: 2.4mm Male to 2.92mm Male Cable 48 Inch Length Using PE-P086 Coax, LF Solder, RoHS PE3C0747LF-48







RF Cable Assemblies Technical Data Sheet

PE3C0747LF-48

How to Order

Part Number Configuration:

PE3C0747LF - xx uu

Unit of Measure:
cm = Centimeters

Length
Base Number

Example: PE3C0747LF-12 = 12 inches long cable PE3C0747LF-100cm = 100 cm long cable

2.4mm Male to 2.92mm Male Cable 48 Inch Length Using PE-P086 Coax, LF Solder, RoHS from Pasternack Enterprises has same day shipment for domestic and International orders. Our RF, microwave and millimeter wave products maintain a 99.4% availability and are part of the broadest selection in the industry.

Click the following link (or enter part number in "SEARCH" on website) to obtain additional part information including price, inventory and certifications: 2.4mm Male to 2.92mm Male Cable 48 Inch Length Using PE-P086 Coax, LF Solder, RoHS PE3C0747LF-48

URL: https://www.pasternack.com/2.4mm-male-2.92mm-male-pe-p086-cable-assembly-pe3c0747lf-48-p.aspx

The information contained in this document is accurate to the best of our knowledge and representative of the part described herein. It may be necessary to make modifications to the part and/or the documentation of the part, in order to implement improvements. Pasternack reserves the right to make such changes as required. Unless otherwise stated, all specifications are nominal. Pasternack does not make any representation or warranty regarding the suitability of the part described herein for any particular purpose, and Pasternack does not assume any liability arising out of the use of any part or documentation.



PE3C0747LF-48 CAD Drawing 2.4mm Male to 2.92mm Male Cable 48 Inch Length Using PE-P086 Coax, LF Solder, RoHS

