

# TNC Male to TNC Male Right Angle Low Loss Test Cable 24 Inch Length Using PE-P142LL Coax with HeatShrink, LF Solder, RoHS



# **RF Cable Assemblies Technical Data Sheet**

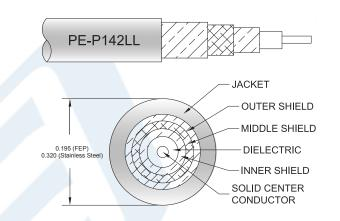
PE346-24

# Configuration

- Connector 1: TNC Male
- Connector 2: TNC Male Right Angle
- Cable Type: PE-P142LL

#### **Features**

- 83% Velocity of Propagation
- Shielding effectiveness > 95 dB
- Maximum VSWR is < 1.35:1 to 18 GHz
- · Minimum Bend Radius of 1.5 inches
- Operating Temperature range of -55 to +125 °C
- · ROHS and REACH Compliant
- · Same day shipment of custom lengths
- 100% Continuity, Hi-Pot, and RF tested



### **Description**

The PE340's high performance test cable's 0.195 inch diameter and 83% phase velocity offer very low loss performance up to 18 GHz. The durable stainless steel connectors and FEP jacket provide a cost effective design ideal for test environments where a rugged cable assembly is required. The series is offered with Type N, TNC, and SMA connectors all rated to 18 GHz. A heavy Duty boot provides improved strain relief and adds to the durability of the cable assemblies. These cable assemblies are built using a double shielded flexible cable, providing excellent shielding effectiveness of greater than 95 dB. All PE340 cable assemblies are 100% Continuity, Hi-POT, and RF tested to published specifications. Custom lengths are built to order and shipped same day.

### **Electrical Specifications**

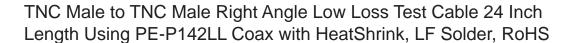
Description	Minimum	Typical	Maximum	Units
Frequency Range	DC		18	GHz
VSWR			1.35:1	
Velocity of Propagation		83		%
RF Shielding	95			dB
Capacitance		25 [82.02]		pF/ft [pF/m]

Click the following link (or enter part number in "SEARCH" on website) to obtain additional part information including price, inventory and certifications: TNC Male to TNC Male Right Angle Low Loss Test Cable 24 Inch Length Using PE-P142LL Coax with HeatShrink, LF Solder, RoHS PE346-24

Pasternack Enterprises, Inc. • P.O. Box 16759, Irvine, CA 92623 **Phone:** (866) 727-8376 or (949) 261-1920 • **Fax:** (949) 261-7451

Sales@Pasternack.com • Techsupport@Pasternack.com







### **RF Cable Assemblies Technical Data Sheet**

PE346-24

### Specifications by Frequency

Description	F1	F2	F3	F4	F5	Units
Frequency	0.4	1	2	3	5	GHz
Insertion Loss (Typ.)	0.045	0.072	0.103	0.127	0.166	dB
Power Handling (Max.)	1,200	700	500	400	300	Watts

**Electrical Specification Notes:** 

Power handling values are calculated based on Cable properties. Power handling will vary based on the actual VSWR of the cable assembly.

### **Mechanical Specifications**

**Cable Assembly** 

 Length\*
 24 in [609.6 mm]

 Diameter
 1.134 in [28.8 mm]

 Weight
 0.0768 lbs [34.84 g]

Cable

Cable Type PE-P142LL Impedance 50 Ohms Dielectric Type PTFE Number of Shields Shield Layer 1 Silver Plated Copper Tape Shield Layer 2 Aluminum Polyester Shield Layer 3 Silver Plated Copper Wire Jacket Material FEP, Green Jacket Diameter 0.195 in [4.95 mm]

Repeated Minimum Bend Radius 1 in [25.4 mm]

Click the following link (or enter part number in "SEARCH" on website) to obtain additional part information including price, inventory and certifications: TNC Male to TNC Male Right Angle Low Loss Test Cable 24 Inch Length Using PE-P142LL Coax with HeatShrink, LF Solder, RoHS PE346-24

Pasternack Enterprises, Inc. • P.O. Box 16759, Irvine, CA 92623 **Phone:** (866) 727-8376 or (949) 261-1920 • **Fax:** (949) 261-7451

Sales@Pasternack.com • Techsupport@Pasternack.com



# TNC Male to TNC Male Right Angle Low Loss Test Cable 24 Inch Length Using PE-P142LL Coax with HeatShrink, LF Solder, RoHS



# **RF Cable Assemblies Technical Data Sheet**

PE346-24

### **Connectors**

Description	Connector 1	Connector 2	
Туре	TNC Male	TNC Male Right Angle	
Specification	MIL-STD-348, Figure 313-3	MIL-STD-348, Figure 313-3	
Impedance	50 Ohms	50 Ohms	
Contact Material and Plating	Beryllium Copper, Gold	Beryllium Copper, Gold	
Contact Plating Specification	ASTM-B488, 50µ In. Minimum	ASTM-B488, 50µ In. Minimum	
Dielectric Type	PEI	PTFE	
Outer Conductor Material and Plating	Passivated Stainless Steel	Passivated Stainless Steel	
Outer Conductor Plating Specification	SAE-AMS-2701	SAE-AMS-2701	
Body Material and Plating	Passivated Stainless Steel	Passivated Stainless Steel	
Body Plating Specification	SAE-AMS-2701	SAE-AMS-2701	
Coupling Nut Material and Plating	Passivated Stainless Steel	Passivated Stainless Steel	
Coupling Nut Plating Specification	SAE-AMS-2701	SAE-AMS-2701	
Hex Size	9/16 Inch	9/16 Inch	

Mechanical Specification Notes:

# **Environmental Specifications**

**Temperature** 

Operating Range

-55 to +125 deg C

Compliance Certifications (see product page for current document)

# **Plotted and Other Data**

Notes:

· Values at 25°C, sea level.

Click the following link (or enter part number in "SEARCH" on website) to obtain additional part information including price, inventory and certifications: TNC Male to TNC Male Right Angle Low Loss Test Cable 24 Inch Length Using PE-P142LL Coax with HeatShrink, LF Solder, RoHS PE346-24

Pasternack Enterprises, Inc. • P.O. Box 16759, Irvine, CA 92623 **Phone:** (866) 727-8376 or (949) 261-1920 • **Fax:** (949) 261-7451

<sup>\*</sup>All cable assemblies have a length tolerance of 1.5% or ± 3/8", whichever is greater.



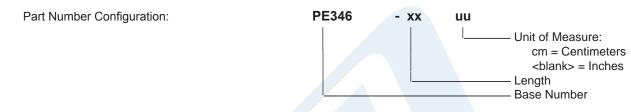
# TNC Male to TNC Male Right Angle Low Loss Test Cable 24 Inch Length Using PE-P142LL Coax with HeatShrink, LF Solder, RoHS



# **RF Cable Assemblies Technical Data Sheet**

PE346-24

#### **How to Order**



Example: PE346-12 = 12 inches long cable

PE346-100cm = 100 cm long cable

TNC Male to TNC Male Right Angle Low Loss Test Cable 24 Inch Length Using PE-P142LL Coax with HeatShrink, LF Solder, RoHS from Pasternack Enterprises has same day shipment for domestic and International orders. Our RF, microwave and millimeter wave products maintain a 99% availability and are part of the broadest selection in the industry.

Click the following link (or enter part number in "SEARCH" on website) to obtain additional part information including price, inventory and certifications: TNC Male to TNC Male Right Angle Low Loss Test Cable 24 Inch Length Using PE-P142LL Coax with HeatShrink, LF Solder, RoHS PE346-24

URL: https://www.pasternack.com/tnc-male-tnc-male-pe-p142ll-cable-assembly-pe346-24-p.aspx

The information contained in this document is accurate to the best of our knowledge and representative of the part described herein. It may be necessary to make modifications to the part and/or the documentation of the part, in order to implement improvements. Pasternack reserves the right to make such changes as required. Unless otherwise stated, all specifications are nominal. Pasternack does not make any representation or warranty regarding the suitability of the part described herein for any particular purpose, and Pasternack does not assume any liability arising out of the use of any part or documentation.

Pasternack Enterprises, Inc. • P.O. Box 16759, Irvine, CA 92623

Phone: (866) 727-8376 or (949) 261-1920 • Fax: (949) 261-7451

Sales@Pasternack.com • Techsupport@Pasternack.com

**PE346-24 CAD Drawing**TNC Male to TNC Male Right Angle Low Loss Test Cable 24 Inch Length Using PE-P142LL Coax with HeatShrink, LF Solder, RoHS

